

2018 SOCCER

	Confei	Conference				Overall					
	W-L-T	Pts	Home	Away	W-L-T	Pct.	Home	Away	Neutra	l Str	
Vanderbilt ^	8-1-1	25	4-0-1	4-1-0	16-4-1	.786	10-0-1	6-3-0	0-1-0	L1	
Tennessee	7-2-1	22	3-2-0	4-0-1	16-2-3	.833	11-2-0	5-0-2	0-0-1	W3	
Texas A&M	6-3-1	19	4-1-0	2-2-1	17-5-1	.761	12-1-0	3-3-1	2-1-0	L1	
Arkansas	6-3-1	19	5-0-0	1-3-1	14-5-4	.696	10-0-1	1-4-1	3-1-2	L1	
Ole Miss	6-3-1	19	3-1-1	3-2-0	13-8-1	.614	6-2-1	5-4-0	2-2-0	L1	
South Carolina	6-3-1	19	4-1-0	2-2-1	14-6-1	.691	11-1-0	2-3-1	1-2-0	L1	
LSU	5-4-1	16	4-0-1	1-4-0	13-7-4	.625	7-1-2	4-5-0	2-1-2	L1	
Florida	4-4-2	14	3-2-0	1-2-2	7-10-4	.429	5-4-1	1-5-2	1-1-1	L1	
Auburn	4-5-1	13	3-2-0	1-3-1	12-6-2	.650	8-3-0	4-3-1	0-0-1	L1	
Missouri	3-6-1	10	3-2-0	0-4-1	6-11-2	.368	5-4-0	1-6-2	0-1-0	L2	
Mississippi State	2-6-2	8	2-1-2	0-5-0	9-7-2	.556	6-2-2	3-5-0	0-0-0	L3	
Alabama	2-6-2	8	2-2-1	0-4-1	8-8-3	.500	7-3-1	1-5-2	0-0-0	L1	
Georgia	1-6-3	6	1-1-3	0-5-0	4-9-5	.361	3-2-5	0-6-0	1-1-0	L1	
Kentucky	1-9-0	3	1-4-0	0-5-0	5-14-0	.263	4-6-0	1-8-0	0-0-0	W1	

^ - SEC Champion

• Tennessee is making its first appearance in the NCAA Quarterfinals. This marks the fifth consecutive year the SEC has had at least one team advance to the NCAA Quarterfinals.

• The SEC tied for the national lead with seven teams advancing to the second round of the NCAA Tournament.

• Seven teams in the second round of the NCAA Tournament are tied (2014) for the most in SEC history.

• An SEC record-tying nine SEC teams highlight the field of 64 competing for the 37th NCAA Division I Women's Soccer Championship.

• This marks the 11th time in the last 12 seasons that the SEC has had at least six teams advance to postseason play.

• The SEC's 30 NCAA bids over the last four years are second only to the ACC's 33. The Pac-12 has had 25, Big Ten 24 and Big 12 19 during that time.

• Three SEC teams earned national seeds: No. 2 Tennessee, No. 3 South Carolina and No. 3 Texas A&M.

• Eight of the nine teams earned the right to host their opening round match on their home pitch.

• Arkansas is competing in the NCAA Tournament for the fifth time in the last six years. The Razorbacks went unbeaten at home during the regular season for the first time in school history and tied the school record for home wins in a season.

• Auburn earned its 16th NCAA Tournament bid and its fifth in a row. The Tigers turned in nine shutouts this season which tied for the fourth most in a single-season in program history.

• LSU received the SEC's automatic NCAA Tournament bid after outlasting Arkansas in penalty kicks in the SEC Tournament championship game yesterday. The Tigers are making their sixth NCAA Tournament appearance and first since 2015.

• Ole Miss returned to NCAA play for the second year in a row and eighth time overall. Senior mid-fielder CeCe Kizer became just the second player

since 2005 to lead the SEC in both goals (13) and assists (8) during the regular season.

• Mississippi State made it's first-ever NCAA Tournament appearance. The Bulldogs entered the season with a roster that was tied for the most freshmen in the conference.

• South Carolina is making its 11th trip to the NCAA Tournament in the last 12 years. The Gamecocks, who are led by SEC Defensive Player of the Year Grace Fisk, advanced to the semifinals of the College Cup last season

• Tennessee is making its 12th NCAA Tournament appearance after finishing second in the SEC with a 7-2-1 conference record. The Volunteers, who are led by SEC Offensive Player of the Year Bunny Shaw, are making back-to-back NCAA appearances for the first time since 2011 and 2012.

• Texas A&M is one of four teams to make it to every NCAA Tournament since 1995, a streak of 24 consecutive years. Aggie head coach G Guerrieri ranks among the leaders in victories (fourth with 457) and winning percentage (sixth with 74.8 percent) among active Division I coaches.

• Vanderbilt earned its second consecutive NCAA Tournament and ninth overall after winning the 2018 SEC championship with an 8-1-1 league record. The Commodores are led by SEC Coach of the Year Darren Ambrose and SEC Freshman of the Year Haley Hopkins.

• LSU won its first SEC Tournament championship in in penalty kicks (4-1) over Arkansas Nov. 4 in Orange Beach, Ala.

• Vanderbilt secured the 2018 SEC Championship, its first SEC championship since 1994.

• Tennessee is No. 10 in the Nov. 6 United Soccer Coaches rankings while Vanderbilt is 13th, Texas A&M 16th, South Carolina 18th and LSU 19th. Arkansas, and Auburn are among the teams receiving votes in the poll.

SEC COMMUNICATIONS

Craig Pinkerton (Soccer Contact) cpinkerton@sec.org @SEC_Craig www.SECsports.com Phone: (205) 458-3000

THIS WEEK IN THE SEC

(All Times Eastern)

SEC Tournament

Sunday, October 28 #7 LSU 3, #10 Missouri 2 (2OT) #8 Florida 1, #9 Auburn 1 (2OT) (UF advances on penalty kicks, 2-1)

Tuesday, October 30 #7 LSU 1, #2 Tennessee 1 (2OT) (LS advances on penalty kicks, 7-6) #6 South Carolina 2,#3 Texas A&M 1

#6 South Carolina 2,#3 lexas A&M | #8 Florida 1,#1 Vanderbilt 0 #4 Arkansas 4, #5 Ole Miss 0

Friday, November 2 #4 Arkansas 1, #8 Florida 0 (OT) #7 LSU 1,#6 South Carolina 0

Sunday, November 4

7 LSÜ 1, #4 Arkansas 1 (2OT) (LS wins on penalty kicks, 4-1)

NCAA Tournament

First Round (Friday, November 9) Minnesota 2, at Auburn 0 Lipscomb 1, at Mississippi State 0 (2OT) at #2 Tennessee 2, Louisville 1 at #3 South Carolina 3, UNC Greensboro 1 at #3 Texas A&M 1, North Texas 0 (2OT) at Arkansas 5, Little Rock 1

First Round (Saturday, November 10) Ole Miss 2, at Clemson 1 at Vanderbilt 4, Murray State 0

First Round (Sunday, November 11) at LSU 0, Boston U. 0 (2OT) (LS advances on penalty kicks, 2-1)

```
Second Round (Friday, November 16)
at Chapel Hill, NC
   Virginia Tech 1, Arkansas 0 (20T)
at Tallahassee, FL
   #4 Southern California 2, LSU 0
at Knoxville, TN
   #3 Texas A&M 2, TCU 0
   at #2 Tennessee 3, Arizona 2
at Morgantown, WV
   Penn State 1, #3 South Carolina 0
at Waco, TX
   at #2 Baylor 3, Vanderbilt 1
at Palo Alto, CA
  at #1 Stanford 4, Ole Miss 1
Third Round (Sunday, November 18)
at Knoxville, TN
   at #2 Tennessee 3, #3 Texas A&M 0
```

Quarterfinals (Friday, November 23)

at Palo Alto, CA

#2 Tennessee at #1 Stanford

5:00 p.m.

SOUTHEASTERN CONFERENCE

2018 Women's Soccer • **SEC Communications Contacts** Alabama – Haley Peterson Email: hpeterson@ia.ua.edu Office: (205) 348-6084 www.rolltide.com Twitter: @AlabamaSoccer; @UACoachHart Arkansas – John Thomas Email: jfthomas@uark.edu Office: (479) 575-6926 www.arkansasrazorbacks.com Twitter: @RazorbackSoccer; @ColbyHaleUA Auburn – George Nunnelley Email: gwn0001@auburn.edu Office: (334) 750-9023 www.auburntigers.com Twitter: @AuburnSoccer; @KarenHoppa Florida – Mary Howard Email: maryh@gators.uaa.ufl.edu Office: (352) 375-4683 x6110 www.floridagators.com Twitter: @GatorsSoccer; @BeckyBurleigh Georgia – Karra Logan Email: klogan@sports.uga.edu Office: (706) 542-9368 www.georgiadogs.com Twitter: @UGASoccer Kentucky – Chris Shoals Email: cmsh223@uky.edu Office: (859) 257-3838 www.ukathletics.com Twitter: @UKWomensSoccer; @UKCoachCarry **LSU** – Aaron Hyder Email: ahyder@lsu.edu Office: (225) 578-8226 www.lsusports.net Twitter: @LSUSoccer; @LSUBrianLee Ole Miss – Mitch Praxl Email: mjpraxl@olemiss.edu Office: (662) 915-7522 www.olemisssports.com Twitter: @OleMissSoccer; @CoachMattMott Mississippi State – Brian Ogden Email: bogden@athletics.msstate.edu Office: (662) 325-2703 www.mstateathletics.com Twitter: @HailStateSOC; @TomAnagnost Missouri – Mario Bravante Email: mab53f@missouri.edu Office: (573) 884-8519 www.mutigers.com Twitter: @MizzouSoccer South Carolina – Trenten Gauthier Email: tcg2@mailbox.sc.edu Office: (803) 777-1516 www.gamecocksonline.com Twitter: @GamecockWSoccer; @SoccerSmithsSC Tennessee – Forest Jersey Email: fjersey@tennessee.edu Office: (865) 974-1212 www.utsports.com Twitter: @Vol Soccer; @UTPensky Texas A&M – Thomas Dick Email: tddick@athletics.tamu.edu Office:(979) 862-5486 www.12thman.com Twitter: @AggieSoccer; @CoachGSoccer Vanderbilt – Cooper Westland Email: cooper.c.westland@Vanderbilt.Edu Office: (615) 343-0019 www.vucommodores.com

Twitter: @Vandysocr; @Darren_Ambrose

SEC SOCCER BEGINS 26TH SEASON

The Southeastern Conference has continued its rise as one of the top conferences in soccer.

SEC women's soccer will begin its 26th season in 2018 deeply rooted in the national scene of collegiate soccer. Since the SEC initiated women's soccer as a varsity sport in 1993, the sport's popularity has grown through the country and especially in the Southeast.

The 2017 season reaffirmed the SEC's prominence in the women's soccer. The SEC had a league-record nine teams selected to participate in the 2017 NCAA Tournament. It marked the 10th time in the last 11 seasons that the SEC has had at least six teams advance to postseason play. Three teams earned national seeds and five teams earned the right to host their opening round match on their home pitch.

Two teams - Florida and South Carolina - advanced to the Quarterfinals of the NCAA Tournament. It was the third time in four years the SEC has had multiple teams in the NCAA Quarters.

South Caroling advanced to the semifinals of the NCAA Tournament for the first time in school history. It is the second time in four years (Texas A&M 2014) that the SEC has placed a team in the College Cup.

SEC teams finished 10-6-2 against other conferences in the NCAA Tournament this year and is 38-20-11 (.630) over the last four seasons.

South Carolina's 9-0-1 league record earned the Gamecocks the 2017 SEC Championship. It was the second consecutive and third overall SEC title for South Carolina.

Texas A&M won its third SEC Tournament championship in the last five years with a 2-1 overtime win over Arkansas in Orange Beach, Ala. A&M midfielder Mikaela Harvey was named SEC Tournament MVP.

South Carolina's Savannah McCaskill and Grace Fisk were named SEC Offensive and Defensive Players of the Year, respectively. USC's Shelley Smith was named SEC Coach of the Year. Florida's Deanne Rose was Freshman of the Year while Mississippi State's Mallory Eubanks earned Scholar-Athlete of the Year honors.

That incremental growth, combined with increasing exposure on the national and regional scene, has SEC women's soccer looking to blossom to new heights in the year 2018 and beyond.

In 2017, the SEC boasted ...

- Three United Soccer Coaches' Scholar All-Americas
- Two CoSIDA Academic All-Americas
- Eight CoSIDA Academic All-District picks
- 12 programs earning United Soccer Coaches' College Team Academic Awards
- Eight United Soccer Coaches' All-Americas, including two first team selections
- 28 student-athletes on the NSCAA All-Region teams
- NCAA-leading nine teams advancing to the NCAA Championships
- At least six teams advancing to the postseason for the 10th time in the past 11 seasons
- Multiple teams (2) advanced the Round of 16 in the NCAA Tournament for the sixth consecutive year
- Seven different schools have made Round of 16 appearances over the last five years
- Multiple teams (2) advanced to the Round of 8 in the NCAA Tournament for the third time in the last four years · A team in the College Cup for the second time in four

2018 SEC HONORS

vears

All-Freshman Team Cecily Stoute, Georgia Abby Steiner, Kentucky Abbey Newton, LSU Haleigh Stackpole, Ole Miss Zakirah McGillivary, Mississippi State Julissa Cisneros, Missouri Jyllissa Harris, South Carolina Selma Sól Magnúsdóttir, S. Carolina Ásdís Halldórsdóttir, Texas A&M Haley Hopkins, Vanderbilt Ella Shamburger, Vanderbilt

Coach of the Year

Darren Ambrose, Vanderbilt

Offensive Player of the Year Bunny Shaw, Tennessee

Defensive Player of the Year Grace Fisk, South Carolina

Freshman of the Year Haley Hopkins, Vanderbilt

Scholar-Athlete of the Year Emma Welch, Alabama

Emma Welch, UA Taylor Beitz, AR Ashton Brock, AU Danielle Van Liere, UF Mollie Belisle, UG Payton Atkins, UK Lucy Parker, LS Marisa Kutchma, UM Rhylee DeCrane, MS Kelsey Dossey, MO Jackie Schaefer, SC Meghan Flynn, UT Brittany Crabtree, AM

Nia Dorsey, VU

Community Service Team

All-SEC Tournament Team

Julia Lester, Florida Kavlan Marckese, Florida Rebecca Koch, South Carolina Simone Wark, South Carolina Stefanie Doyle, Arkansas Kayla McKeon, Arkansas Haley VanFossen, Arkansas Caroline Brockmeier, LSU Shannon Cooke, LSU Adrienne Richardson, LSU Alex Thomas, LSU

SEC Tournament MVP

Caroline Brockmeier, LSU

At-Large: Grace Jackson, Vanderbilt Second Team All-SEC F: Tori Cannata, Arkansas F: Adrienne Richardson, LSU F: Channing Foster, Ole Miss F: Erin Gilroy, Tennessee M: Stefani Doyle, Arkansas M: Carly Mauldin, Mississippi State M: Lauren Chang, South Carolina M: Addie McCain, Texas A&M D: Alyssa Malonson, Auburn D: Alex Thomas, LSU D: MA Vignola, Tennessee D: Kendall Ritchie, Texas A&M GK: Kelsey Dossey, Missouri At-Large: Treva Aycock, Auburn

At-Large: Nia Dorsey, Vanderbilt

First Team All-SEC

F: Sarah Luebbert, Missouri

F: Haley Hopkins, Vanderbilt

F: Bunny Shaw, Tennessee

F: Ally Watt, Texas A&M

M: Bri Folds, Auburn

D: Lucy Parker, LSU

M: Lais Araujo, Florida

M: CeCe Kizer, Ole Miss

D: Maya Neal, Tennessee


M: Katie Cousins, Tennessee

D: Haley VanFossen, Arkansas

D: Grace Fisk, South Carolina

GK: Mikayla Kreczowski, S. Carolina





*Host institution for preliminary round games.

All game times are Eastern standard time.


Order of semifinal games determined after quarterfinal round games are completed.

Second semifinal game will begin 45 minutes after conclusion of first game.

© 2018 National Collegiate Athletic Association. No commercial use without the NCAA's written permission. The NCAA opposes all forms of sports wagering.



2018 Women's Soccer • 2018 Women's Soccer •



The Road To Orange Beach (as of 10/26) Seeding Pts SEC Matches Remaining

See	eding	Pts	SEC	Matches Remaini
1.	Vanderbilt	25	8-1-1	
2.	Tennessee	22	7-2-1	
3.	\$Texas A&M	19	6-3-1	
4.	\$Arkansas	19	6-3-1	
5.	\$Ole Miss	19	6-3-1	
6.	\$South Carolina	19	6-3-1	
7.	LSU	16	5-4-1	
8.	Florida	14	4-4-2	
9.	Auburn	13	4-5-1	
10.	Missouri	10	3-6-1	
11.	#Mississippi Stat	e 8	2-6-2	
12.	#Alabama	8	2-6-2	
13.	Georgia	6	1-6-3	
14.	Kentucky	3	1-9-0	

\$—Texas A&M is 3rd, Arkansas is 4th, Ole Miss is 5th and South Carolina is 6th

- 3A. Not all teams have played one another
- 3B. No one team has defeated the other tied teams
- 3C. Use Subsection B of two-team tie-break
 - 2B. Points earned versus common opponents AR - AU-W, UK-W, LS-W, MS-T = 10 pts
 - UM AU-W, UK-W, LS-L, MS-W = 9 pts SC - AU-W, UK-W, LS-L, MS-L = 6 pts AM - AU-W, UK-W, LS-W, MS-W = 12 pts
- AM AU-VV, UK-VV, LS-VV, MS-VV = 12 pts -Mississippi State is 11th and Alabama is 12th

2A. MS won the head-to-head meeting

There shall be a single-elimination tournament of the top ten teams played at the conclusion of the SEC regularseason schedule. The tournament champion shall be the SEC representative to the NCAA championship.

The top ten teams with the highest point total, regardless of divisions, will participate in the tournament. The following point system is utilized to determine regular season standings and seeding for the tournament: a win counts as three points, a tie as one, and a loss as zero points. If a game(s) is cancelled, neither team will receive a point and the standings will be determined by average points per game. The tournament shall be played in a Sunday-Tuesday-Thursday-Sunday format with Monday, Wednesday, Friday and Saturday designated as off/ practice days.

Tie-Breaker Procedures

The tournament will be seeded 1-10 regardless of division based on the point system implemented to determine regular season standings. If teams are tied, the following procedures, in order as follows, will be used to break the tie:

 Two-Team Tie: The following procedure will be used in the following order until the tie is broken:

- A. Head-to-head competition between the tied teams.
- B. Points earned versus common opponents.
- C. Goal differential versus common opponents.
- D. Goals scored versus common opponents.

E. Won-Lost record of the two teams versus highest seeded common opponent and proceeding through the No. 14 seed, if necessary.

F. Goal differential versus highest seeded common opponent and proceeding through the No. 14 seed, if necessary.

G. Goals scored versus highest seeded common opponent and proceeding through the No. 14 seed, if necessary.

H. Coin flip by the Commissioner.

 Three-Team Tie (or more): The following procedure will be used until the tie is broken. If at any time this tie breaker results in only two remaining tied teams, then the two-team tiebreaker will be used beginning with Subsection A in that procedure and continuing from that point:

A. If all teams have played one another, then most points earned in those matches only.

B. If all teams have not played, but one team has defeated all teams in the tie break, then that team breaks the tie and shall be placed highest. Remaining teams will continue with the tie break procedure.

C. If all teams have not played one another and a team does not have all wins over the tied teams, then use Subsection B in the two-team tie break procedures and continue through the two team tie-break procedures until ties between all teams are broken (except Subsection H will read "if three or more teams are still tied, the Commissioner will conduct a draw").

SOUTHEASTERN CONFERENCE

2018 Women's Soccer • **SEC IN THE POLLS**

United Soccer Coaches

School

Stanford

UCLA

Duke

Baylor

Virginia

Memphis

Texas

LSU

Princeton

Wisconsin

Clemson

Rk

2

3

4

5

6

7

8

9

10

11

12

13

14

15

16

17

18

19

20

21

22

23

24

25

(November 5) School Rk Stanford 2 Georgetown Elorida St North Carolina 3 North Carolina 4 Georgetown Florida State 5 Baylor Southern California West Virginia 6 Santa Clara 7 UCLA West Virginia 8 Southern California Tennessee 9 10 Texas A&M Tennessee 11 Duke 12 Santa Clara Vanderbilt 13 Texas Penn State 14 Memphis 15 Virginia Texas A&M South Fla. 16 17 Mississippi St. **South Carolina South Carolina** 18 19 TCU South Florida Vanderbilt 21 Arkansas 26 Boston College 27 LSU Auburn 28 Brigham Young 39 **Ole Miss** 55 Florida 68 Alabama **Receiving Votes:** 100 Missouri Arkansas, Auburn 126 Georaia

169 Kentucky

NCAA RPI

	UA	AR	AU	UF	UG	UK	LS	UM	MS	MO	SC	UT	AM	VU
Preseason	-/x	-/x	rv/x	7/x	-/x	-/x	rv/x	rv/x	-/x	-/x	5/x	25/x	11/x	rv/x
Aug. 21	-/x	rv/x	24/x	5/x	-/x	-/x	-/x	rv/x	-/x	-/x	10/x	13/x	9/x	-/x
Aug. 28	-/x	-/x	17/x	22/x	-/x	-/x	-/x	rv/x	rv/x	-/x	15/x	10/x	8/x	-/x
Sept. 4	-/x	-/x	10/x	rv/x	-/x	-/x	-/x	rv/x	rv/x	-/x	19/x	9/x	5/x	-/x
Sept. 11	-/x	-/x	9/x	-/x	-/x	-/x	-/x	-/x	rv/x	-/x	15/x	11/x	4/x	-/x
Sept. 18	-/27	-/63	9/11	-/95	-/38	-/130	-/59	-/80	rv/2	-/65	13/6	19/31	2/1	rv/64
Sept. 25	-/44	-/32	23/19	-/62	-/56	-/165	-/78	-/65	rv/3	-/82	14/9	12/11	5/7	25/39
Oct. 2	-/54	-/32	rv/20	-/45	-/55	-/167	-/65	-/52	25/8	-/96	12/7	9/11	6/5	19/36
Oct. 9	-/55	-/31	rv/20	-/48	-/63	-/179	-/57	-/47	23/9	-/94	9/7	17/14	5/2	12/17
Oct. 16	-/66	rv/29	rv/21	-/52	-/56	-/174	-/46	-/53	25/10	-/91	8/9	18/14	5/3	12/13
Oct. 23	-/57	rv/25	rv/24	-/70	-/82	-/171	rv/38	rv/52	-/15	-/90	14/16	12/8	15/11	7/13
Oct. 30	-/57	rv/26	rv/24	-/62	-/117	-/163	rv/33	rv/37	-/19	-/97	17/18	12/9	13/9	10/15
Nov. 6	-/68	rv/26	rv/28	-/55	-/126	-/169	19/27	-/39	-/17	-/100	18/18	10/9	16/10	13/21
Dec. 4														

Week-By-Week Rankings

United Soccer Coaches/NCAA RPI

HONOR ROLL

SE	C Players of the Week
8/20	O: CeCe Kizer – UM
	D: Carly Hoke – AR
	F: Cassidy Lindley – UF
8/27	O: Reagan Glisson – UG
	D: Cosette Morché – AM
	F: Zakirah McGillvary – MS
9/4	O: Kayla McKeon – AR
	D: Sarah Le Beau – AU
	F: Ásdís Halldórsdóttir – AM
9/10	O: Parker Goins – AR
	D: Lucy Parker – LS
	F: Jyllissa Harris – SC
9/17	O: Paola Ellis – VU
	D: Mikayla Krzeczowski – SC
	F: Emory Wegener – UG
9/24	O: Lais Araujo – UF
	D: Haley VanFossen – AR
	F: Zakirah McGillvary – MS
10/1	O: Bunny Shaw – UT
	D: Marnie Merritt – UM
	F: Haley Hopkins – VU
10/8	O: Haley Hopkins – VU
	D: Mikayla Krzeczowski – SC
10/15	F: Julissa Cisneros – MO
10/15	O: Ally Watt – AM
	D: Lauren Demarchi – VU
10/04	F: Ásdís Halldórsdóttir – AM
10/24	O: Bunny Shaw – UT
	D: Grace Johnson – UM
10/26	F: Haley Hopkins – VU
10/20	O: Ally Watt – AM
	8
	D: Morgan McAslan – UM F: Haleigh Stackpole– UM

	Katie Cousins – UT					
Grace Fisk – SC						
CeCe Kizer – UM						
	Deana Rose – UF					
	Bunny Shaw – UT					
	Ally Watt – AM					
Seni	or CLASS Award Candidate					
	CeCe Kizer – UM					
Sei	nior CLASS Award Finalist					
	CeCe Kizer – UM					
Cos	SIDA Academic All-District					
Dist 4	Emma Welch – UA					
	Nealy Martin – UA					
	1					
_						
Dist 6	CeCe Kizer – UM					
Dist 7	Kate Hajdu – AM					
	TopDrawerSoccer.com					
•						
Dist 4	Emma Welch – UA Nealy Martin – UA Jackie Schaefer – SC Alex Plavin – UA CeCe Kizer – UM					

MAC Hermann Watch List

1st Tm CeCe Kizer – UM Katie Cousins – UT Grace Fisk – SC 2nd Tm Bunny Shaw – UT 3rd Tm Mikayla Krzeczowski – SC

United Soccer Coaches Women's Team Academic Award

Alabama, Wes Hart, 3.59 Florida, Becky Burleigh, 3.25 Georgia, Billy Lesesne, 3.39 Kentucky, Ian Carry, 3.37 Ole Miss, Matt Mott, 3.67

Mississippi State, Tom Anagnost, 3.61 South Carolina, Shelley Smith, 3.56 Tennessee, Brian Pensky, 3.37 Texas A&M, G Guerreri, 3.24 Vanderbilt, Darren Ambrose, 3.15

United Soccer Coaches

National Player of the Week 8/21 CeCe Kizer – UM 10/16 Mikayla Krzeczowski – SC

TopDrawerSoccer.com

- Player of the Week 10/16 Mikayla Krzeczowski – SC 10/23 Bunny Shaw - UT 10/30 Kaylan Marckese – UF Caroline Brockmeier – LS 11/6
- 11/20 Danielle Marcano UT

TopDrawerSoccer.com **Team of the Week**

8/21 MA Vignola – UT Bri Folds – AU Cassidy Lindley - UF CeCe Kizer – ÚM Ally Watt - AM (HM) 8/28 Bri Folds – AU

- Ally Watt AM (HM) 9/4 Alyssa Malonson – AM Grace Piper – AM Lucy Parker – LS 9/11 Emma Welch – UA Jyllissa Harris – SC Grace Fisk – SC (HM) Bri Folds – AU (HM) Ásdís Halldórsdóttir – AM (HM)
- Parker Goins AR (HM) 9/18 Grace Fisk – SC Taylor Troutman – AU Addie McCain – AM Mikayla Krzeczowski – SC (HM) Treva Aycock – AU (HM) Reagan Glisson - UG (HM) Bri Folds – AU (HM) 9/25 Lais Araujo – UF Bunny Shaw - UT Haley Hopking – VU (HM) Zakirah McGillvary – MS (HM) Bunny Shaw – UT (HM) 10/210/9 Nia Dorsey – VU Addison McCain – AM Tatumn Milazzo – SC (HM) Treva Aycock – AU (HM) 10/16 Mikayla Krzeczowski – SC Grace Fisk – SC (HM) Lauren Demarchi - VU (HM) Ally Watt – AM (AM) 10/23 Bunny Shaw – UT Carly Hoke - AR . Grace Jackson – VU 10/30 Kaylan Marckese – UF Alex Thomas – LS Bunny Shaw – UT (HM) Caroline Brockmeier – LS 11/6 11/13 Caroline Brockmeier – LS Grace Johnson – UM Bunny Shaw – UT
- 11/20` Danielle Marcano UT Meahan Flynn- UT Bunny Shaw - UT (HM) Shae Yanez – UT (HM)



2018 Women's Soccer • 2018 Women's Soccer • 2018 Women's Socc en's Soccer • 2018 Women's Soccer • 2018 Women's Soccer • 2018 Women's Soccer ------

TA BAA
SON THE
SONT

Crimson
Tide

ALABAMA

	Overall 8-8-3 SEC	: 2-6-2
A17	at TCU	L, 0-1
A19	at North Texas	T, 1-1 (2OT)
A24	FGCU	L, 2-4
A26	Kennesaw State	W, 6-0
A30	Virginia Tech	W, 1-0
S2	Rice	W, 5-1
S6	South Alabama	W, 5-1
S9	Troy	W, 5-0
S13	Ole Miss	L, 0-1
S16	at DePaul	W, 1-0
S20	at Vanderbilt	L, 2-3
S23	Arkansas	L, 0-1
S27	at LSU	L, 0-2
O4	Kentucky	W, 4-3
07	at #25 Mississippi St.	L, 2-5
014	Florida	T, 0-0 (2OT)
O18	#5 Texas A&M	W, 1-0
O21	at Georgia	T, 1-1 (2OT)
O25	at Auburn	L, 1-2

All times Eastern and subject to change

G	GEORGIA Bulldogs
---	---------------------

Overall 4-9-5 SEC: 1-6-3				
A19 A24 A26 A30 S2 S7 S9 S13 S16	1-vs. #22 Georgetown 1-vs. San Diego Indiana Charlotte Purdue Virginia Tech			
S23 S30 O4 O7 O12 O18 O21	at #2 Texas A&M at #25 Vanderbilt #11 South Carolina at Auburn #17 Tennessee at Florida Alabama at Kentucky	L, 0-2 L, 0-5		


All times Eastern and subject to change; 1-at Blacksburg, VA

Soccer • 2018 Women's Soccer • 2018 Women's Soccer • 2018 Wom	en's Soccer • 2018 Women's Soccer • 2018 Women's Soccer • 2018
ARKANSAS Razorbacks	AUBURN Tigers
Overall 14-5-4 SEC: 6-3-1	Overall 12-6-2 SEC: 4-5-1
A17 1-vs. Juquesne W, 1-0 A19 1-vs. #9 West Virginia T, 1-1 (2OT) A24 Nebraska-Omaha W, 2-0 A26 at McNeese State L, 2-3 (2OT) A31 Baylor W, 3-2 S7 Florida Atlantic W, 3-1 S9 UConn W, 3-1 S13 at Georgia L, 1-3 S16 Providence T, 1-1 (2OT) S20 #2 Texas A&M W, 3-2 S23 at Alabama W, 1-0 S27 Missouri W, 1-0 S4 LSU W, 2-1 (2OT) O7 at Ole Miss L, 1-3 O11 Kentucky W, 4-0 O18 at #25 Mississippi St. T, 0-0 (2OT) O21 Auburn W, 3-1 O25 Florida L, 0-3 O30 2-vs. Cle Miss W, 4-0 N2 2-vs. Florida L, 0-3 O30 2-vs. Cle Miss W, 4-0 N2 2-vs. LSU T, 1-1 (2OT) (LSU won on PKs, 4-1) N9 N9 </td <td>A16at SamfordW, 4-0A19South FloridaW, 1-2A24UABW, 6-0A26LaLafayetteW, 4-1A31at Cal State FullertonW, 2-0S2at Long Beach StateW, 1-0S9CincinnatiW, 3-1S14Mississippi StateW, 3-0S16Alabama StateW, 7-0S0at LSUT, 0-0 (2OT)S23Ole MissL, 2-3S28at #14 South CarolinaL, 0-3O4at #6 Texas A&ML, 2-4O7GeorgiaW, 1-0O14at MissouriW, 1-0O18#12 VanderbiltL, 0-3O21at ArkansasL, 1-3O25AlabamaW, 2-1O281-vs. FloridaT, 1-1 (2OT)(Florida advances on PKs, 2-1)N92-MinnesotaL, 0-2All times Eastern and subject to change; 1-SEC Tournament</td>	A16at SamfordW, 4-0A19South FloridaW, 1-2A24UABW, 6-0A26LaLafayetteW, 4-1A31at Cal State FullertonW, 2-0S2at Long Beach StateW, 1-0S9CincinnatiW, 3-1S14Mississippi StateW, 3-0S16Alabama StateW, 7-0S0at LSUT, 0-0 (2OT)S23Ole MissL, 2-3S28at #14 South CarolinaL, 0-3O4at #6 Texas A&ML, 2-4O7GeorgiaW, 1-0O14at MissouriW, 1-0O18#12 VanderbiltL, 0-3O21at ArkansasL, 1-3O25AlabamaW, 2-1O281-vs. FloridaT, 1-1 (2OT)(Florida advances on PKs, 2-1)N92-MinnesotaL, 0-2All times Eastern and subject to change; 1-SEC Tournament
KENTUCKY Wildcats	LSU Tigers
Overall 5-14-0 SEC: 1-9-0	Overall 13-7-4 SEC: 5-4-1
A17 SIUE W, 2-1 A19 at Little Rock W, 3-2 (2OT) A23 Morehead State W, 2-1 (OT) A26 Wisconsin L, 1-3 A31 at Louisville L, 0-1 (OT) S2 Eastern Kentucky L, 0-1 S7 at Indiana L, 1-5 S9 Furman W, 1-0 S13 at Missouri L, 0-1 S16 at Lipscomb L, 1-2 S20 Florida L, 0-6 S23 at #13 South Carolina L, 0-3 S28 #12 Tennessee L, 1-3 O4 at Alabama L, 3-4 O7 #6 Texas A&M L, 1-4 O11 at Arkansas L, 0-2 O21 at #12 Vanderbilt L, 1-4 O25 Georgia W, 2-1	A19 Villanova L, 1-2 (OT) A23 at Liberty W, 1-0 A26 Texas State W, 2-0 A30 at South Alabama W, 1-0 S4 at Lamar W, 3-0 S6 Stetson W, 2-0 S9 Samford W, 2-0 S14 at #4 Texas A&M L, 0-3 S16 at Cincinnati L, 1-2 S20 #9 Auburn T, 0-0 (2OT) S23 at Florida L, 1-4 S27 Alabama W, 2-0 O4 at Arkansas L, 1-2 (2OT) O7 Missouri W, 2-1 O11 Ole Miss W, 3-1 O18 at #18 Tennessee L, 1-2 (2OT) O21 #8 South Carolina W, 2-1 (2OT) O25 at Mississippi State W, 2-1 O28 I-vs. Missouri W, 3-2 (2OT) O30 I-vs. #14 South Carolina W, 2-2 O30 I-vs. #14 South Carolina W, 1-0
	N4 1-vs. Arkansas T, 1-1 (LSU won on PKs, 4-1)

URN	FLORIDA
ers	Gators
4-5-1	Overall 7-10-4 SEC: 4-4-2
/, 4-0	A17 Washington W, 2-1
<i>l,</i> 1-2	A19 FAU W, 4-2
1, 6-0	A24 Ohio State L, 0-1
/, 4-1	A26 at Oklahoma State L, 0-1 (2OT)
/, 2-0	A31 #2 UCLA T, 0-0- (2OT)
/, 1-0	S2 #7 Southern Cal L, 0-3
/, 3-1	S7 at #3 Florida State L, 0-1
/, 3-0	\$10 at UCF L, 0-3
/, 7-0	S16 Vanderbilt L, 1-2
0-0 (2OT)	S20 at Kentucky W, 6-0
2-3	S23 LSU W, 4-1
0-3	S28 at Mississippi State T, 0-0 (2OT)
2-4	O4 #9 Tennessee L, 0-2
/, 1-0	O7 at #11 South Carolina L, 0-1
/, 1-0	O14 at Alabama T, 0-0 (2OT)
0-3	O18 Georgia W, 1-0
1-3	O21 at Missouri L, 0-2
/, 2-1	O25 Arkansas W, 3-0
1-1 (2OT)	O28 1-vs. Auburn T, 1-1 (2OT)
on PKs, 2-1)	(Florida advances on PKs, 2-1)
0-2	O30 1-vs. #7 Vanderbilt W, 1-0
1-SEC Tourna-	N2 1-vs. Arkansas L, 0-1
1-SEC IOURNA-	

.

T, 0-0 (LSU advances on PKs, 2-1) All times Eastern and subject to change; 1-SEC Tournament (Orange Beach, AL)



A17	LaLafayette	W, 6-0
A19	Western Kentucky	W, 4-0
A24	at Minnesota	L, 1-2 (2OT)
A26	Murray State	W, 3-0
A30	1-vs. Troy	W, 5-2
S2	at South Alabama	W, 2-1
S7	2-vs. UConn	L, 3-4
S9	2-vs. FAU	W, 2-1
S13	at Alabama	W, 1-0
S16	Memphis	L, 0-2
S20	#19 Tennessee	L, 0-2
S23		W, 3-2
S28	#5 Texas A&M	T, 1-1 (2OT) L, 1-2
04	at Missouri	L, 1-2
07	Arkansas	W, 3-1
011	at LSU	L, 1-3
018	at Kentucky	W, 2-0
021	#25 Mississippi State	W, 2-0
	#7 Vanderbilt	W, 1-0
	3-vs. Arkansas	
		W, 2-1
N16	4-at #1 Stanford	L, 1-4

All times Eastern and subject to change; 1-at Mobile, AL; 2-at Fayetteville, AR; 3-SEC Tournament (Orange Beach, AL); 4-NCAA Tournament

All times Eastern and subject to change; 1-SEC Tournament (Orange Beach, AL); 2-NCAA Tournament

N16 2-vs. #6 Southern Cal L, 0-2

N11 2-Boston U



2018 Women's Soccer • 2018 Women's Women's Soccer • 2018 Women's Women's Women's Women's Women's Soccer • 2018 Women's Women's Women omen's Soccer • 2018 Women's Soccer • 2018 Women's Soccer • 2018 Women's Soccer n's Soccer • 2018 W

	MISSISSIPPI
STATE	STATE
TH	Bulldogs

	Overall 9-7-2 SEC	: 2-6-2
A16	Southern Miss	W, 3-0
A19	at Stephen F. Austin	W, 3-0
A23	at Memphis	W, 5-2
A26	at South Alabama	W, 3-0
A30	Central Arkansas	W, 2-0
S2	Austin Peay	W, 4-0
S9	Louisiana Tech	W, 3-0
S14	at #9 Auburn	L, 0-3
S20	#13 South Carolina	W, 2-1 (OT)
S23	at #19 Tennessee	L, 0-1
S28	Florida	T, 0-0 (2OT)
O4	at #19 Vanderbilt	L, 0-1
07	Alabama	W, 5-2
012	at #5 Texas A&M	L, 1-2
O18	Arkansas	T, 0-0 (2OT)
O21	at Ole Miss	L, 0-2
O25	LSU	L, 1-2
N9	1-Lipscomb	L, 0-1 (2OT)

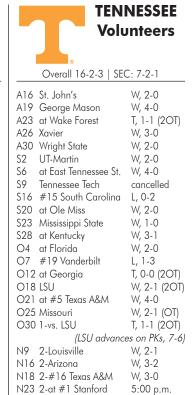
All times Eastern and subject to change; 1-NCAA Tournament

occer • 2	018 Women's Soccer • 2018 Wome	
	MIS:	SOURI
	Ti	gers
		5
	TM	
	Overall 6-11-2 SEC	2: 3-6-1
A17	at Iowa	T, 0-0 (2OT)
A19	at Iowa State	W, 2-1 (2OT)
A25	at Colorado	L, 0-6
A30	#16 Northwestern	L, 0-1 (OT)
S2	TCU	L, 0-1 (OT)
S7	at #4 Southern Cal	L, 0-2
S9	Gonzaga	W, 2-0
	Kentucky	W, 1-0
• • •	Portland State	W, 2-1
	at Georgia	T, 0-0 (2OT)
	Vanderbilt	L, 1-2
	at Arkansas	L, 0-1
	Ole Miss	W, 2-1
	at LSU	L, 1-2
	Auburn	L, 0-1
	at #8 South Carolina	,
02.	Florida	W, 2-0
	at #12 Tennessee	L, 1-2 (OT)
O28	1-vs. LSU	L, 2-3 (2OT)
All tim	es Eastern and subject to chan	ae: 1 SEC Tourna
	Orange Beach, AL)	ge, i de e lounid-

CAR	OLINA lecocks
Overall 14-6-1 SEC	C: 6-3-1
A17 Fordham A19 Coll. Of Charleston A23 Clemson A26 at #16 NC State A30 at William & Mary S2 Purdue S6 Wake Forest S9 Coastal Carolina S16 at #11 Tennessee S20 at Mississippi State S23 #23 Kentucky S28 Auburn O4 at Georgia O7 Florida O12 at #12 Vanderbilt O18 Missouri O21 at LSU O25 #15 Texas A&M O30 1-vs. #15 Texas A&M N2 1-vs. LSU N9 2-UNC Greensboro N16 2-vs. #14 Penn State	W, 1-0 L, 1-2 cancelled W, 2-1 W, 2-0 W, 3-0 W, 2-0 L, 1-2 (OT) W, 3-0 W, 3-0 W, 1-0 T, 0-0 (2OT) W, 1-0 L, 1-2 (2OT) L, 0-1 (OT) W, 2-1 L, 0-1 W, 3-1

SOUTH

All times Eastern and subject to change; 1-SEC Tournament (Orange Beach, AL); 2-NCAA Tournament



All times Eastern and subject to change; 1-SEC Tourna-ment (Orange Beach, AL); 2-NCAA Tournament

Ā		S A&M Igies
A18	at Hawai'i	W, 4-0
A19	1-vs Loyola Marymount	W, 3-0
A24		W, 2-0
A26	San Diego	W, 3-0
A31	Oklahoma	W, 3-1
S2	#9 Santa Clara	W, 4-0
S7	Colorado College	W, 2-1
S9	William & Mary	W, 2-0
S14	LSU	W, 3-0
S16	#18 Kansas	W, 3-0
S20	at Arkansas	L, 2-3
S23	Georgia	W, 2-0
S28	at Ole Miss	T, 1-1 (2OT)
O4	Auburn	W, 4-2
07	at Kentucky	W, 4-1
012	#23 Mississippi State	W, 2-1
0.0	at Alabama	L, 0-1
	#18 Tennessee	L, 0-4
	at #14 South Carolina	
	2-vs. #14 South Carolina	
	3-North Texas	W, 1-0 (2OT)
NI14	2	W/ 2 0

N18 3-at #10 Tennessee L, 0-3 All times Eastern and subject to change; 1-at Waipahu, HI; 2-SEC Tournament (Orange Beach, AL); 2-NCAA

N16 3-vs. TCU

Tournament

W, 2-0



A19 A24 A26 A31 S2 S6 S9 S16 S20 S23 S30 O4 O7 O12 O12 O12 O12 O25	at #10 Florida State at Jacksonville Miami (FL) Ohio Saint Louis North Alabama Western Kentucky at Georgia State at Florida Alabama at Missouri Georgia #25 Mississippi State at #9 Tennessee #9 South Carolina at Auburn Kentucky at Ole Miss 1-vs. Florida	L, 0-1 W, 3-0 W, 2-1 W, 2-1 W, 2-0 W, 2-0 W, 2-0 W, 2-0 W, 2-0 W, 2-0 W, 2-0 W, 2-1 W, 3-2 W, 2-1 W, 3-2 W, 2-1 W, 5-0 W, 1-0 W, 3-1 T, 0-0 (2OT) W, 3-0 W, 4-1 L, 0-1 L, 0-1
		,
	2-Murray State	W, 4-0
N16	2-at #11 Baylor	L, 1-3

All times Eastern and subject to change; 1-SEC Tourna-ment (Orange Beach, AL); 2-NCAA Tournament



2018 Southeastern Conference **TEAM LEADERS** Through games of Nov 18, 2018 (All games)



Team Miscellaneous	GP	Shots	Fouls	Offside	Corners	РК-РКА	YC-RC
Alabama	19	304	202	38	101	1-1	9-1
Arkansas	23	391	274	34	181	4-3	21-0
Auburn	20	338	196	40	101	5-5	17-1
Florida	21	238	150	25	103	1-1	9-3
Georgia	18	218	170	44	60	1-1	12-0
Kentucky	19	192	152	32	95	2-2	12-2
LSU	24	355	186	55	114	4-4	10-0
Mississippi State	18	332	203	39	96	3-2	15-0
Missouri	19	250	216	24	75	3-3	19-2
Ole Miss	22	312	169	62	103	3-2	10-0
South Carolina	21	270	175	34	99	4-3	7-0
Tennessee	21	395	172	47	161	5-3	11-0
Texas A&M	23	442	192	53	140	4-3	9-0
Vanderbilt	21	265	201	32	128	5-5	17-0

	SHOTS	GP	No.	Avg/G
1.	Texas A&M	23	442	19.22
2.	Tennessee	21	395	18.81
3.	Arkansas	23	391	17.00
4.	LSU	24	355	14.79
5.	Auburn	20	338	16.90
6.	Mississippi State	18	332	18.44
7.	Ole Miss	22	312	14.18
8.	Alabama	19	304	16.00
9.	South Carolina	21	270	12.86
10.	Vanderbilt	21	265	12.62
11.	Missouri	19	250	13.16
12.	Florida	21	238	11.33
13.	Georgia	18	218	12.11
14.	Kentucky	19	192	10.11
	GOALS	GP	No.	Avg/G
1.	Texas A&M	23	49	2.13
2.	Vanderbilt	21	46	2.19
3.	Ole Miss	22	44	2.00
	Tennessee	21	44	2.10
5.	Arkansas	23	43	1.87
6.	Auburn	20	42	2.10
7.	Alabama	19	37	1.95
8.	LSU	24	33	1.38
9.	Mississippi State	18	32	1.78
10.	South Carolina	21	30	1.43
11.	Florida	21	23	1.10
12.	Kentucky	19	19	1.00
13.	Georgia	18	16	0.89
	Missouri	19	16	0.84
	ASSISTS	GP	No.	Avg/G
1.	Tennessee	21	48	2.29
2.	Auburn	20	46	2.30
3.	Arkansas	23	45	1.96
4.	Texas A&M	23	37	1.61
	Ole Miss	22	37	1.68
6.	Vanderbilt	21	34	1.62
7.	Alabama	19	32	1.68
8.	Mississippi State	18	28	1.56
9.	Florida	21	27	1.29
10.	South Carolina	21	26	1.24
11.	LSU	24	25	1.04
12.	Kentucky	19	17	0.89
13.	Georgia	18	14	0.78
14.	Missouri	19	11	0.58

	POINTS	GP	No.	Avg/G
1.	Tennessee	21	136	6.48
2.	Texas A&M	23	135	5.87
3.	Arkansas	23	131	5.70
4.	Auburn	20	130	6.50
5.	Vanderbilt	21	126	6.00
6.	Ole Miss	22	125	5.68
7.	Alabama	19	106	5.58
8.	Mississippi State	18	92	5.11
9.	LSU	24	91	3.79
.0.	South Carolina	21	86	4.10
11.	Florida	21	73	3.48
L2.	Kentucky	19	55	2.89
13.	Georgia	18	46	2.56
4.	Missouri	19	43	2.26
	GOALS PER GAME	GP	No.	Avg/G
1.	Vanderbilt	21	46	2.19
2.	Texas A&M	23	49	2.13
3.	Auburn	20	42	2.10
4.	Tennessee	21	44	2.10
5.	Ole Miss	22	44	2.00
6.	Alabama	19	37	1.95
7.	Arkansas	23	43	1.87
8.	Mississippi State	18	32	1.78
9.	South Carolina	21	30	1.43
0.	LSU	24	33	1.38
.1.	Florida	21	23	1.10
L2.	Kentucky	19	19	1.00
13.	Georgia	18	16	0.89
14.	Missouri	19	16	0.84
	ASSISTS PER GAME	GP	No.	Avg/G
1.	Auburn	20	46	2.30
2.	Tennessee	21	48	2.29
3.	Arkansas	23	45	1.96
4.	Alabama	19	32	1.68
5.	Ole Miss	22	37	1.68
6.	Vanderbilt	21	34	1.62
7.	Texas A&M	23	37	1.61
8.	Mississippi State	18	28	1.56
9.	Florida	21	27	1.29
10.	South Carolina	21	26	1.24
11.	LSU	24	25	1.04
12.	Kentucky	19	17	0.89
13.	Georgia	18	14	0.78
14.	Missouri	19	11	0.58



2018 Southeastern Conference TEAM LEADERS Through games of Nov 18, 2018 (All games)



	GOALS ALLOWED	GP	No.	Avg/G
1.	South Carolina	21	12	0.57
2.	Tennessee	21	13	0.62
3.	Vanderbilt	21	14	0.67
4.	Mississippi State	18	17	0.94
5.	Texas A&M	23	20	0.87
6.	Georgia	18	21	1.17
7.	Florida	21	22	1.05
8.	Auburn	20	23	1.15
9.	Arkansas	23	25	1.09
	Missouri	19	25	1.32
	LSU	24	25	1.04
12.	Alabama	19	26	1.37
13.	Ole Miss	22	32	1.45
14.	Kentucky	19	48	2.53
	SAVES	GP	No.	Avg/G
1.	LSU	24	111	4.62
2.	Georgia	18	94	5.22
3.	Arkansas	23	91	3.96
4.	Alabama	19	90	4.74
	Missouri	19	90	4.74
6.	Ole Miss	22	86	3.91
7.	Florida	21	84	4.00
8.	Tennessee	21	80	3.81
9.	Kentucky	19	79	4.16
10.	Texas A&M	23	76	3.30
11.	Auburn	20	75	3.75
12.	Vanderbilt	21	59	2.81
	Mississippi State	18	59	3.28
14.		21	57	2.71
14.	South Carolina	21	57	2.71
	FOULS	C D	No.	Avg/G
		GP		
1.	Arkansas	23	274	11.91
1. 2.	Arkansas Missouri	23 19	274 216	11.91 11.37
	Arkansas	23 19 18	274 216 203	11.91 11.37 11.28
2.	Arkansas Missouri Mississippi State Alabama	23 19	274 216	11.91 11.37
2. 3.	Arkansas Missouri Mississippi State	23 19 18	274 216 203	11.91 11.37 11.28
2. 3. 4.	Arkansas Missouri Mississippi State Alabama	23 19 18 19	274 216 203 202	11.91 11.37 11.28 10.63
2. 3. 4. 5.	Arkansas Missouri Mississippi State Alabama Vanderbilt	23 19 18 19 21	274 216 203 202 201	11.91 11.37 11.28 10.63 9.57
2. 3. 4. 5. 6.	Arkansas Missouri Mississippi State Alabama Vanderbilt Auburn	23 19 18 19 21 20	274 216 203 202 201 196	11.91 11.37 11.28 10.63 9.57 9.80
2. 3. 4. 5. 6. 7.	Arkansas Missouri Mississippi State Alabama Vanderbilt Auburn Texas A&M	23 19 18 19 21 20 23	274 216 203 202 201 196 192	11.91 11.37 11.28 10.63 9.57 9.80 8.35
2. 3. 4. 5. 6. 7. 8.	Arkansas Missouri Mississippi State Alabama Vanderbilt Auburn Texas A&M LSU	23 19 18 19 21 20 23 24	274 216 203 202 201 196 192 186 175	11.91 11.37 11.28 10.63 9.57 9.80 8.35 7.75
2. 3. 5. 6. 7. 8. 9.	Arkansas Missouri Mississippi State Alabama Vanderbilt Auburn Texas A&M LSU South Carolina Tennessee	23 19 18 19 21 20 23 24 21 21	274 216 203 202 201 196 192 186 175 172	11.91 11.37 11.28 10.63 9.57 9.80 8.35 7.75 8.33 8.19
2. 3. 5. 6. 7. 8. 9.	Arkansas Missouri Mississippi State Alabama Vanderbilt Auburn Texas A&M LSU South Carolina Tennessee Georgia	23 19 18 19 21 20 23 24 21 21 18	274 216 203 202 201 196 192 186 175 172 170	11.91 11.37 11.28 10.63 9.57 9.80 8.35 7.75 8.33 8.19 9.44
2. 3. 4. 5. 6. 7. 8. 9. 10. 11.	Arkansas Missouri Mississippi State Alabama Vanderbilt Auburn Texas A&M LSU South Carolina Tennessee Georgia Ole Miss	23 19 18 19 21 20 23 24 21 21 18 22	274 216 203 202 201 196 192 186 175 172 170 169	11.91 11.37 11.28 10.63 9.57 9.80 8.35 7.75 8.33 8.19 9.44 7.68
2. 3. 4. 5. 6. 7. 8. 9. 10.	Arkansas Missouri Mississippi State Alabama Vanderbilt Auburn Texas A&M LSU South Carolina Tennessee Georgia	23 19 18 19 21 20 23 24 21 21 18	274 216 203 202 201 196 192 186 175 172 170	11.91 11.37 11.28 10.63 9.57 9.80 8.35 7.75 8.33 8.19 9.44
2. 3. 4. 5. 6. 7. 8. 9. 10. 11. 12. 13.	Arkansas Missouri Mississippi State Alabama Vanderbilt Auburn Texas A&M LSU South Carolina Tennessee Georgia Ole Miss Kentucky	23 19 18 19 21 20 23 24 21 21 18 22 19	274 216 203 202 201 196 192 186 175 172 170 169 152	11.91 11.37 11.28 10.63 9.57 9.80 8.35 7.75 8.33 8.19 9.44 7.68 8.00
2. 3. 4. 5. 6. 7. 8. 9. 10. 11. 12. 13.	Arkansas Missouri Mississippi State Alabama Vanderbilt Auburn Texas A&M LSU South Carolina Tennessee Georgia Ole Miss Kentucky	23 19 18 19 21 20 23 24 21 21 18 22 19	274 216 203 202 201 196 192 186 175 172 170 169 152	11.91 11.37 11.28 10.63 9.57 9.80 8.35 7.75 8.33 8.19 9.44 7.68 8.00
2. 3. 4. 5. 6. 7. 8. 9. 10. 11. 12. 13.	Arkansas Missouri Mississippi State Alabama Vanderbilt Auburn Texas A&M LSU South Carolina Tennessee Georgia Ole Miss Kentucky Florida	23 19 18 19 21 20 23 24 21 21 18 22 19 21	274 216 203 202 201 196 192 186 175 172 170 169 152 150	11.91 11.37 11.28 10.63 9.57 9.80 8.35 7.75 8.33 8.19 9.44 7.68 8.00 7.14
2. 3. 4. 5. 6. 7. 8. 9. 10. 11. 12. 13. 14.	Arkansas Missouri Mississippi State Alabama Vanderbilt Auburn Texas A&M LSU South Carolina Tennessee Georgia Ole Miss Kentucky Florida OFFSIDES Ole Miss	23 19 18 19 21 20 23 24 21 21 18 22 19 21 6P	274 216 203 202 201 196 192 186 175 172 170 169 152 150 No.	11.91 11.37 11.28 10.63 9.57 9.80 8.35 7.75 8.33 8.19 9.44 7.68 8.00 7.14 Avg/G
2. 3. 4. 5. 6. 7. 8. 9. 10. 11. 12. 13. 14.	Arkansas Missouri Mississippi State Alabama Vanderbilt Auburn Texas A&M LSU South Carolina Tennessee Georgia Ole Miss Kentucky Florida OFFSIDES Ole Miss	23 19 18 19 21 20 23 24 21 21 18 22 19 21 GP 22	274 216 203 202 201 196 192 186 175 172 170 169 152 150 No. 62	11.91 11.37 11.28 10.63 9.57 9.80 8.35 7.75 8.33 8.19 9.44 7.68 8.00 7.14 Avg/G 2.82
2. 3. 4. 5. 6. 7. 8. 9. 10. 11. 12. 13. 14.	Arkansas Missouri Mississippi State Alabama Vanderbilt Auburn Texas A&M LSU South Carolina Tennessee Georgia Ole Miss Kentucky Florida OFFSIDES Ole Miss LSU	23 19 18 19 21 20 23 24 21 21 18 22 19 21 GP 22 24	274 216 203 202 201 196 192 186 175 172 170 169 152 150 No. 62 55	11.91 11.37 11.28 10.63 9.57 9.80 8.35 7.75 8.33 8.19 9.44 7.68 8.00 7.14 Avg/G 2.82 2.29
2. 3. 4. 5. 6. 7. 8. 9. 10. 11. 12. 13. 14.	Arkansas Missouri Mississippi State Alabama Vanderbilt Auburn Texas A&M LSU South Carolina Tennessee Georgia Ole Miss Kentucky Florida OFFSIDES Ole Miss LSU Texas A&M Tennessee	23 19 18 19 21 20 23 24 21 21 18 22 19 21 GP 22 24 23	274 216 203 202 201 196 192 186 175 172 170 169 152 150 No. 62 55 53	11.91 11.37 11.28 10.63 9.57 9.80 8.35 7.75 8.33 8.19 9.44 7.68 8.00 7.14 Avg/G 2.82 2.29 2.30
2. 3. 4. 5. 5. 6. 7. 8. 9. 9. 10. 11. 12. 13. 14. 14. 1. 2. 3. 4. 5. 5. 5. 5. 5. 5. 5. 5. 5. 5. 5. 5. 5.	Arkansas Missouri Mississippi State Alabama Vanderbilt Auburn Texas A&M LSU South Carolina Tennessee Georgia Ole Miss Kentucky Florida OFFSIDES Ole Miss LSU Texas A&M Tennessee	23 19 18 19 21 20 23 24 21 21 18 22 19 21 GP 22 24 23 21	274 216 203 202 201 196 192 186 175 172 170 169 152 150 No. 62 55 53 47	11.91 11.37 11.28 10.63 9.57 9.80 8.35 7.75 8.33 8.19 9.44 7.68 8.00 7.14 Avg/G 2.82 2.29 2.30 2.24
2. 3. 4. 5. 6. 7. 8. 9. 10. 11. 12. 13. 14. 1. 2. 3. 4. 5. 6. 6. 11. 5. 6. 11. 5. 6. 11. 5. 6. 11. 5. 5. 5. 5. 5. 5. 5. 5. 5. 5. 5. 5. 5.	Arkansas Missouri Mississippi State Alabama Vanderbilt Auburn Texas A&M LSU South Carolina Tennessee Georgia Ole Miss Kentucky Florida OFFSIDES Ole Miss LSU Texas A&M Tennessee Georgia Auburn	23 19 18 19 21 20 23 24 21 21 18 22 19 21 GP 22 24 23 21 18 20	274 216 203 202 201 196 192 186 175 172 170 169 152 150 No. 62 55 53 47 44 40	11.91 11.37 11.28 10.63 9.57 9.80 8.35 7.75 8.33 8.19 9.44 7.68 8.00 7.14 Avg/G 2.82 2.29 2.30 2.24 2.44 2.44 2.00
2. 3. 4. 5. 6. 7. 8. 9. 10. 11. 12. 13. 14. 14. 5. 6. 7. 6. 7. 7. 7. 7. 7. 7. 7. 7. 7. 7. 7. 7. 7.	Arkansas Missouri Mississippi State Alabama Vanderbilt Auburn Texas A&M LSU South Carolina Tennessee Georgia Ole Miss Kentucky Florida OFFSIDES Ole Miss LSU Texas A&M Tennessee Georgia Auburn Mississippi State	23 19 18 19 21 20 23 24 21 21 18 22 19 21 GP 22 24 23 21 18 20 18	274 216 203 202 201 196 192 186 175 172 170 169 152 150 No. 62 55 53 47 44 40 39	11.91 11.37 11.28 10.63 9.57 9.80 8.35 7.75 8.33 8.19 9.44 7.68 8.00 7.14 Avg/G 2.82 2.29 2.30 2.24 2.44 2.44 2.00 2.17
2. 3. 4. 5. 6. 7. 8. 9. 10. 111. 12. 13. 14. 14. 5. 6. 7. 8. 6. 7. 8. 8. 8. 7. 8. 8. 7. 8. 8. 7. 8. 8. 7. 8. 8. 7. 8. 10. 10. 10. 10. 10. 10. 10. 10. 10. 10	Arkansas Missouri Mississippi State Alabama Vanderbilt Auburn Texas A&M LSU South Carolina Tennessee Georgia Ole Miss Kentucky Florida OFFSIDES Ole Miss LSU Texas A&M Tennessee Georgia Auburn Mississippi State Alabama	23 19 18 19 21 20 23 24 21 21 18 22 19 21 GP 22 24 23 21 18 20 18 20 18 19	274 216 203 202 201 196 192 186 175 172 170 169 152 150 No. 62 55 53 47 44 40 39 38	11.91 11.37 11.28 10.63 9.57 9.80 8.35 7.75 8.33 8.19 9.44 7.68 8.00 7.14 Avg/G 2.82 2.29 2.30 2.24 2.44 2.44 2.00 2.17 2.00
2. 3. 4. 5. 6. 7. 8. 9. 10. 11. 12. 13. 14. 14. 5. 6. 7. 6. 7. 7. 7. 7. 7. 7. 7. 7. 7. 7. 7. 7. 7.	Arkansas Missouri Mississippi State Alabama Vanderbilt Auburn Texas A&M LSU South Carolina Tennessee Georgia Ole Miss Kentucky Florida OFFSIDES Ole Miss LSU Texas A&M Tennessee Georgia Auburn Mississippi State Alabama Arkansas	23 19 18 19 21 20 23 24 21 21 18 22 19 21 5 6P 22 24 23 21 18 20 18 20 18 19 23	274 216 203 202 201 196 192 186 175 172 170 169 152 150 No. 62 55 53 47 44 40 39 38 34	11.91 11.37 11.28 10.63 9.57 9.80 8.35 7.75 8.33 8.19 9.44 7.68 8.00 7.14 Avg/G 2.82 2.29 2.30 2.24 2.44 2.44 2.00 2.17 2.00 1.48
2. 3. 4. 5. 6. 7. 8. 9. 10. 11. 12. 13. 14. 5. 6. 7. 8. 9. 10. 11. 12. 13. 14. 5. 6. 7. 8. 9. 9. 10. 11. 12. 13. 14. 14. 14. 14. 15. 15. 15. 15. 15. 15. 15. 15. 15. 15	Arkansas Missouri Mississippi State Alabama Vanderbilt Auburn Texas A&M LSU South Carolina Tennessee Georgia Ole Miss Kentucky Florida OFFSIDES Ole Miss LSU Texas A&M Tennessee Georgia Auburn Mississippi State Alabama Arkansas South Carolina	23 19 18 19 21 20 23 24 21 21 18 22 19 21 5 6P 22 24 23 21 18 20 18 20 18 19 23 21	274 216 203 202 201 196 192 186 175 172 170 169 152 150 No. 62 55 53 47 44 40 39 38 34 34	11.91 11.37 11.28 10.63 9.57 9.80 8.35 7.75 8.33 8.19 9.44 7.68 8.00 7.14 7.68 8.00 7.14 2.82 2.29 2.30 2.24 2.24 2.24 2.24 2.24 2.24 2.24 2.2
2. 3. 4. 5. 6. 7. 8. 9. 10. 111. 12. 13. 14. 14. 5. 6. 7. 8. 6. 7. 8. 8. 8. 7. 8. 8. 7. 8. 8. 7. 8. 8. 7. 8. 8. 7. 8. 10. 10. 10. 10. 10. 10. 10. 10. 10. 10	Arkansas Missouri Mississippi State Alabama Vanderbilt Auburn Texas A&M LSU South Carolina Tennessee Georgia Ole Miss Kentucky Florida OFFSIDES Ole Miss LSU Texas A&M Tennessee Georgia Auburn Mississippi State Alabama Arkansas South Carolina Vanderbilt	23 19 18 19 21 20 23 24 21 21 18 22 19 21 21 GP 22 24 23 21 18 20 18 20 18 19 23 21 21 21	274 216 203 202 201 196 192 186 175 172 170 169 152 150 No. 62 55 53 47 44 40 39 38 34 34 32	11.91 11.37 11.28 10.63 9.57 9.80 8.35 7.75 8.33 8.19 9.44 7.68 8.00 7.14 7.68 8.00 7.14 2.82 2.29 2.30 2.24 2.24 2.24 2.24 2.24 2.24 2.24 2.2
2. 3. 4. 5. 6. 7. 8. 9. 10. 11. 12. 13. 14. 1. 2. 3. 4. 5. 6. 7. 8. 9. 9. 11.	Arkansas Missouri Mississippi State Alabama Vanderbilt Auburn Texas A&M LSU South Carolina Tennessee Georgia Ole Miss Kentucky Florida OFFSIDES Ole Miss LSU Texas A&M Tennessee Georgia Auburn Mississippi State Alabama Arkansas South Carolina Vanderbilt Kentucky	23 19 18 19 21 20 23 24 21 21 18 22 19 21 GP 22 24 23 21 18 20 19 21 21 20 23 24 21 21 20 23 24 21 21 20 23 24 21 21 20 23 24 21 21 20 23 24 21 21 20 23 24 21 21 20 23 24 21 21 20 23 24 21 21 20 23 24 21 21 21 20 23 24 21 21 21 21 21 21 21 21 21 21	274 216 203 202 201 196 192 186 175 172 170 169 152 150 No. 62 55 53 47 44 40 39 38 34 34 32 32	11.91 11.37 11.28 10.63 9.57 9.80 8.35 7.75 8.33 8.19 9.44 7.68 8.00 7.14 7.68 8.00 7.14 2.82 2.29 2.30 2.24 2.24 2.24 2.24 2.24 2.24 2.24 2.2
2. 3. 4. 5. 6. 7. 8. 9. 10. 11. 12. 13. 14. 1. 2. 3. 4. 5. 6. 7. 8. 9. 9. 11. 13.	Arkansas Missouri Mississippi State Alabama Vanderbilt Auburn Texas A&M LSU South Carolina Tennessee Georgia Ole Miss Kentucky Florida OFFSIDES Ole Miss LSU Texas A&M Tennessee Georgia Auburn Mississippi State Alabama Arkansas South Carolina Vanderbilt Kentucky Florida	23 19 18 19 21 20 23 24 21 21 18 22 19 21 21 GP 22 24 23 21 18 20 18 20 18 19 23 21 18 19 23 21 19 21 21 21 21 20 23 24 21 21 20 23 24 21 21 20 23 24 21 21 20 23 24 21 21 20 23 24 21 21 20 23 24 21 20 23 24 21 20 23 24 21 20 23 24 21 20 23 24 21 20 23 24 21 20 23 24 21 20 23 24 21 20 23 24 21 20 23 24 21 20 23 24 21 20 21 20 23 24 21 20 21 20 23 24 21 21 20 21 20 21 21 20 21 21 20 21 21 21 21 20 21 21 21 21 21 21 21 21 21 21 21 21 21	274 216 203 202 201 196 192 186 175 172 170 169 152 150 No. 62 55 53 47 44 40 39 38 34 34 32 25	11.91 11.37 11.28 10.63 9.57 9.80 8.35 7.75 8.33 8.19 9.44 7.68 8.00 7.14 Avg/G 2.82 2.29 2.30 2.24 2.44 2.00 2.17 2.00 1.48 1.62 1.52 1.68 1.19
2. 3. 4. 5. 6. 7. 8. 9. 10. 11. 12. 13. 14. 1. 2. 3. 4. 5. 6. 7. 8. 9. 9. 11.	Arkansas Missouri Mississippi State Alabama Vanderbilt Auburn Texas A&M LSU South Carolina Tennessee Georgia Ole Miss Kentucky Florida OFFSIDES Ole Miss LSU Texas A&M Tennessee Georgia Auburn Mississippi State Alabama Arkansas South Carolina Vanderbilt Kentucky Florida	23 19 18 19 21 20 23 24 21 21 18 22 19 21 GP 22 24 23 21 18 20 19 21 21 20 23 24 21 21 20 23 24 21 21 20 23 24 21 21 20 23 24 21 21 20 23 24 21 21 20 23 24 21 21 20 23 24 21 21 20 23 24 21 21 20 23 24 21 21 21 20 23 24 21 21 21 21 21 21 21 21 21 21	274 216 203 202 201 196 192 186 175 172 170 169 152 150 No. 62 55 53 47 44 40 39 38 34 34 32 32	11.91 11.37 11.28 10.63 9.57 9.80 8.35 7.75 8.33 8.19 9.44 7.68 8.00 7.14 7.68 8.00 7.14 2.82 2.29 2.30 2.24 2.24 2.24 2.24 2.24 2.24 2.24 2.2

	GOALS AGAINST AVERAGE	GP	GA	Minutes	GA Avg.
1.	South Carolina	21	12	1938:26	0.56
	Tennessee	21	13	1973:46	0.59
	Vanderbilt	21	14	1906:48	0.66
	Texas A&M	23	20	2120:00	0.85
5.	Mississippi State	18	17	1682:29	0.91
	LSU	24	25	2303:08	0.91
	Florida	24	22	1982:45	1.00
7. 8.	Arkansas	21	25	2198:36	1.00
	Georgia	18	23	1720:00	1.10
	Auburn	20	23	1720:00	1.10
10.		20 19	25	1790:55	1.12
	Alabama	19	25	1790.33	1.20
12.	Ole Miss	22	32	2018:29	1.52
		19	48	1727:58	2.50
14.	Kentucky	19	40	1727.56	2.50
	SHUTOUTS	GP	No.	Avg/G	
1.	South Carolina	21	12	0.57	
	Tennessee	21	12	0.57	
	Texas A&M	23	12	0.52	
4.	Vanderbilt	21	10	0.48	
	LSU	24	10	0.42	
6.	Auburn	20	9	0.45	
7.	Mississippi State	18	8	0.44	
	Arkansas	23	8	0.35	
9.	Florida	21	7	0.33	
	Ole Miss	22	7	0.32	
11.	Alabama	19	6	0.32	
12.	Georgia	18	5	0.28	
	Missouri	19	5	0.26	
14.	Kentucky	19	1	0.05	
1.	CORNERS Arkansas	GP 23	No. 181	Avg/G 7.87	
1.	Arkansas	23	181	7.87	
2.	Arkansas Tennessee	23 21	181 161	7.87 7.67	
2. 3.	Arkansas Tennessee Texas A&M	23 21 23	181 161 140	7.87 7.67 6.09	
2. 3. 4.	Arkansas Tennessee	23 21 23 21	181 161 140 128	7.87 7.67 6.09 6.10	
2. 3. 4. 5.	Arkansas Tennessee Texas A&M Vanderbilt LSU	23 21 23 21 21 24	181 161 140 128 114	7.87 7.67 6.09 6.10 4.75	
2. 3. 4. 5.	Arkansas Tennessee Texas A&M Vanderbilt LSU Florida	23 21 23 21 24 21	181 161 140 128 114 103	7.87 7.67 6.09 6.10 4.75 4.90	
2. 3. 4. 5. 6.	Arkansas Tennessee Texas A&M Vanderbilt LSU Florida Ole Miss	23 21 23 21 24 21 22	181 161 140 128 114 103 103	7.87 7.67 6.09 6.10 4.75 4.90 4.68	
2. 3. 4. 5. 6.	Arkansas Tennessee Texas A&M Vanderbilt LSU Florida Ole Miss Alabama	23 21 23 21 24 21 22 19	181 161 140 128 114 103 103 101	7.87 7.67 6.09 6.10 4.75 4.90	
2. 3. 4. 5. 6. 8.	Arkansas Tennessee Texas A&M Vanderbilt LSU Florida Ole Miss Alabama Auburn	23 21 23 21 24 21 22 19 20	181 161 140 128 114 103 103 101 101	7.87 7.67 6.09 6.10 4.75 4.90 4.68 5.32 5.05	
2. 3. 4. 5. 6. 8.	Arkansas Tennessee Texas A&M Vanderbilt LSU Florida Ole Miss Alabama Auburn South Carolina	23 21 23 21 24 21 22 19 20 21	181 161 140 128 114 103 103 101 101 99	7.87 7.67 6.09 6.10 4.75 4.90 4.68 5.32 5.05 4.71	
2. 3. 4. 5. 6. 8. 10. 11.	Arkansas Tennessee Texas A&M Vanderbilt LSU Florida Ole Miss Alabama Auburn South Carolina Mississippi State	23 21 23 21 24 21 22 19 20 21 18	181 161 140 128 114 103 103 101 101 99 96	7.87 7.67 6.09 6.10 4.75 4.90 4.68 5.32 5.05 4.71 5.33	
2. 3. 4. 5. 6. 8. 10. 11. 12.	Arkansas Tennessee Texas A&M Vanderbilt LSU Florida Ole Miss Alabama Auburn South Carolina Mississippi State Kentucky	23 21 23 21 24 21 22 19 20 21 18 19	181 161 140 128 114 103 103 101 101 99 96 95	7.87 7.67 6.09 6.10 4.75 4.90 4.68 5.32 5.05 4.71 5.33 5.00	
2. 3. 4. 5. 6. 8. 10. 11. 12. 13.	Arkansas Tennessee Texas A&M Vanderbilt LSU Florida Ole Miss Alabama Auburn South Carolina Mississippi State	23 21 23 21 24 21 22 19 20 21 18	181 161 140 128 114 103 103 101 101 99 96	7.87 7.67 6.09 6.10 4.75 4.90 4.68 5.32 5.05 4.71 5.33	
2. 3. 4. 5. 6. 8. 10. 11. 12. 13.	Arkansas Tennessee Texas A&M Vanderbilt LSU Florida Ole Miss Alabama Auburn South Carolina Mississippi State Kentucky Missouri Georgia	23 21 23 21 24 21 22 19 20 21 18 19 19 19	181 161 140 128 114 103 103 101 101 99 96 95 75 60	7.87 7.67 6.09 6.10 4.75 4.90 4.68 5.32 5.05 4.71 5.33 5.00 3.95 3.33	
2. 3. 4. 5. 6. 8. 10. 11. 12. 13. 14.	Arkansas Tennessee Texas A&M Vanderbilt LSU Florida Ole Miss Alabama Auburn South Carolina Mississippi State Kentucky Missouri Georgia YELLOW CARDS	23 21 23 21 24 21 22 19 20 21 18 19 19 19 18 GP	181 161 140 128 114 103 101 101 99 96 95 75 60 No.	7.87 7.67 6.09 6.10 4.75 4.90 4.68 5.32 5.05 4.71 5.33 5.00 3.95 3.33 Avg/G	
2. 3. 4. 5. 6. 8. 10. 11. 12. 13. 14.	Arkansas Tennessee Texas A&M Vanderbilt LSU Florida Ole Miss Alabama Auburn South Carolina Mississippi State Kentucky Missouri Georgia YELLOW CARDS Arkansas	23 21 23 21 24 21 22 19 20 21 18 19 19 19 18 GP 23	181 161 140 128 114 103 101 101 99 96 95 75 60 No. 21	7.87 7.67 6.09 6.10 4.75 4.90 4.68 5.32 5.05 4.71 5.33 5.00 3.95 3.33 Avg/G 0.91	
2. 3. 4. 5. 6. 8. 10. 11. 12. 13. 14.	Arkansas Tennessee Texas A&M Vanderbilt LSU Florida Ole Miss Alabama Auburn South Carolina Mississippi State Kentucky Missouri Georgia YELLOW CARDS Arkansas Missouri	23 21 23 21 24 21 22 19 20 21 18 19 19 18 GP 23 19	181 161 140 128 114 103 101 101 99 96 95 75 60 No. 21 19	7.87 7.67 6.09 6.10 4.75 4.90 4.68 5.32 5.05 4.71 5.33 5.00 3.95 3.33 Avg/G 0.91 1.00	
2. 3. 4. 5. 6. 8. 10. 11. 12. 13. 14.	Arkansas Tennessee Texas A&M Vanderbilt LSU Florida Ole Miss Alabama Auburn South Carolina Mississippi State Kentucky Missouri Georgia YELLOW CARDS Arkansas Missouri Auburn	23 21 23 21 24 21 22 19 20 21 18 19 19 18 GP 23 19 20	181 161 140 128 114 103 101 101 99 96 95 75 60 No. 21 19 17	7.87 7.67 6.09 6.10 4.75 4.90 4.68 5.32 5.05 4.71 5.33 5.00 3.95 3.33 Avg/G 0.91 1.00 0.85	
2. 3. 4. 5. 6. 8. 10. 11. 12. 13. 14. 14.	Arkansas Tennessee Texas A&M Vanderbilt LSU Florida Ole Miss Alabama Auburn South Carolina Mississippi State Kentucky Missouri Georgia YELLOW CARDS Arkansas Missouri Auburn Vanderbilt	23 21 23 21 24 21 22 19 20 21 18 19 19 18 GP 20 21	181 161 140 128 114 103 101 101 99 96 95 75 60 No. 21 19 17 17	7.87 7.67 6.09 6.10 4.75 4.90 4.68 5.32 5.05 4.71 5.33 5.00 3.95 3.33 Avg/G 0.91 1.00 0.85 0.81	
2. 3. 4. 5. 6. 8. 10. 11. 12. 13. 14. 1. 2. 3. 5.	Arkansas Tennessee Texas A&M Vanderbilt LSU Florida Ole Miss Alabama Auburn South Carolina Mississippi State Kentucky Missouri Georgia YELLOW CARDS Arkansas Missouri Auburn Vanderbilt Mississippi State	23 21 23 21 24 21 22 19 20 21 18 19 19 18 GP 20 21 18	181 161 140 128 114 103 101 101 99 96 95 75 60 No. 21 19 17 17 15	7.87 7.67 6.09 6.10 4.75 4.90 4.68 5.32 5.05 4.71 5.33 5.00 3.95 3.33 Avg/G 0.91 1.00 0.85 0.81 0.83	
2. 3. 4. 5. 6. 8. 10. 11. 12. 13. 14. 1. 2. 3. 5.	Arkansas Tennessee Texas A&M Vanderbilt LSU Florida Ole Miss Alabama Auburn South Carolina Mississippi State Kentucky Missouri Georgia YELLOW CARDS Arkansas Missouri Auburn Vanderbilt Mississippi State Kentucky	23 21 23 21 24 21 22 19 20 21 18 19 19 18 GP 20 21 18 19 20 21 18 19	181 161 140 128 114 103 101 101 99 96 95 75 60 No. 21 19 17 17 15 12	7.87 7.67 6.09 6.10 4.75 4.90 4.68 5.32 5.05 4.71 5.33 5.00 3.95 3.33 Avg/G 0.91 1.00 0.85 0.81 0.83 0.63	
2. 3. 4. 5. 6. 8. 10. 11. 12. 13. 14. 1. 2. 3. 5. 6.	Arkansas Tennessee Texas A&M Vanderbilt LSU Florida Ole Miss Alabama Auburn South Carolina Mississippi State Kentucky Missouri Georgia YELLOW CARDS Arkansas Missouri Auburn Vanderbilt Mississippi State Kentucky Georgia	23 21 23 21 24 21 22 19 20 21 18 19 19 18 GP 20 21 18 19 20 21 18 19 20 21	181 161 140 128 114 103 101 101 99 96 95 75 60 No. 21 19 17 17 15 12 12	7.87 7.67 6.09 6.10 4.75 4.90 4.68 5.32 5.05 4.71 5.33 5.00 3.95 3.33 Avg/G 0.91 1.00 0.85 0.81 0.83 0.63 0.67	
2. 3. 4. 5. 6. 8. 10. 11. 12. 13. 14. 14. 5. 6. 8.	Arkansas Tennessee Texas A&M Vanderbilt LSU Florida Ole Miss Alabama Auburn South Carolina Mississippi State Kentucky Missouri Georgia YELLOW CARDS Arkansas Missouri Auburn Vanderbilt Mississippi State Kentucky Georgia Tennessee	23 21 23 21 24 21 22 19 20 21 18 19 19 20 21 18 19 20 21 18 19 20 21 18 19 20 21 18	181 161 140 128 114 103 101 101 99 96 95 75 60 No. 21 19 17 17 15 12 12 11	7.87 7.67 6.09 6.10 4.75 4.90 4.68 5.32 5.05 4.71 5.33 5.00 3.95 3.33 Avg/G 0.91 1.00 0.85 0.81 0.83 0.63 0.67 0.52	
2. 3. 4. 5. 6. 8. 10. 11. 12. 13. 14. 14. 5. 6. 8.	Arkansas Tennessee Texas A&M Vanderbilt LSU Florida Ole Miss Alabama Auburn South Carolina Mississispipi State Kentucky Missouri Georgia YELLOW CARDS Arkansas Missouri Auburn Vanderbilt Mississippi State Kentucky Georgia Tennessee LSU	23 21 23 21 24 21 22 19 20 21 18 19 19 18 6P 20 21 18 19 20 21 18 19 20 21 18 19 20 21 21 24 24 24 24 24 24 24 24 24 24 24 24 24	181 161 140 128 114 103 101 101 99 96 95 75 60 No. 21 19 17 17 15 12 12 11 10	7.87 7.67 6.09 6.10 4.75 4.90 4.68 5.32 5.05 4.71 5.33 5.00 3.95 3.33 Avg/G 0.91 1.00 0.85 0.81 0.83 0.63 0.67 0.52 0.42	
2. 3. 4. 5. 6. 8. 10. 11. 12. 13. 14. 1. 2. 3. 5. 6. 8. 9.	Arkansas Tennessee Texas A&M Vanderbilt LSU Florida Ole Miss Alabama Auburn South Carolina Mississippi State Kentucky Missouri Georgia YELLOW CARDS Arkansas Missouri Auburn Vanderbilt Mississippi State Kentucky Georgia Tennessee LSU Ole Miss	23 21 23 21 24 21 22 19 20 21 18 19 19 18 6P 23 19 20 21 18 19 20 21 18 19 20 21 18 19 20 21 21 20 21 21 22 23 21 24 21 22 24 21 22 24 21 22 24 21 22 20 21 24 21 22 20 21 24 20 21 24 20 21 24 20 20 21 20 21 20 20 21 20 20 21 20 20 21 20 20 21 20 20 21 20 20 21 20 20 21 20 20 21 20 20 21 20 20 21 20 20 21 20 20 21 20 20 21 20 20 21 20 20 21 20 20 21 20 21 20 20 21 20 20 21 20 20 21 20 20 21 20 20 21 20 20 21 20 20 21 20 20 21 20 20 21 20 20 21 20 20 21 21 20 20 21 21 20 20 21 21 20 20 21 21 20 21 20 21 21 20 20 21 20 21 21 20 20 21 21 20 21 20 21 21 20 21 21 20 21 21 20 21 21 20 21 20 21 21 20 20 21 21 20 21 20 21 21 20 20 21 21 20 20 21 21 20 20 21 21 20 20 21 21 20 20 21 21 20 20 21 21 20 20 21 21 20 20 21 21 20 20 21 21 20 20 21 20 20 21 21 20 20 21 21 20 20 21 21 20 20 21 21 20 20 21 21 20 20 21 21 20 20 21 21 20 20 21 21 20 20 21 21 20 20 20 21 21 20 20 20 20 20 20 20 20 20 20 20 20 20	181 161 140 128 114 103 101 101 99 96 95 75 60 No. 21 19 17 17 15 12 12 11 10 10 10	7.87 7.67 6.09 6.10 4.75 4.90 4.68 5.32 5.05 4.71 5.33 5.00 3.95 3.33 Avg/G 0.91 1.00 0.85 0.81 0.83 0.63 0.67 0.52 0.42 0.45	
2. 3. 4. 5. 6. 8. 10. 11. 12. 13. 14. 14. 5. 6. 8.	Arkansas Tennessee Texas A&M Vanderbilt LSU Florida Ole Miss Alabama Auburn South Carolina Mississispipi State Kentucky Missouri Georgia YELLOW CARDS Arkansas Missouri Auburn Vanderbilt Mississippi State Kentucky Georgia Tennessee LSU Ole Miss Alabama	23 21 23 21 24 21 22 19 20 21 18 19 19 20 21 18 19 20 21 18 19 20 21 18 19 20 21 18 19 20 21 19 20 21 19 20 21 21 22 19 20 21 21 22 19 20 20 21 21 22 19 20 20 21 21 22 19 20 20 21 21 22 19 20 20 21 21 22 19 20 20 21 21 22 19 20 20 21 21 20 21 21 20 21 21 20 21 21 20 21 21 20 21 21 20 21 21 20 21 21 20 21 21 20 21 21 20 21 21 20 21 21 20 21 21 20 21 21 20 21 21 20 21 21 20 21 21 20 21 21 20 21 21 20 21 21 20 21 21 21 20 21 21 20 21 21 20 21 21 20 21 21 21 20 21 21 21 20 21 21 21 20 21 21 20 21 21 20 21 21 20 21 21 20 21 21 20 21 21 20 21 21 20 21 21 20 21 21 20 21 21 20 21 21 20 21 21 20 21 21 20 21 21 20 21 21 20 21 21 20 21 21 20 21 21 20 21 21 20 21 21 20 21 21 20 21 21 21 20 20 21 21 20 20 21 21 20 20 21 21 20 20 21 21 20 20 21 21 21 21 21 20 21 21 21 21 21 21 21 21 21 21 21 21 21	181 161 140 128 114 103 101 101 99 96 95 75 60 No. 21 19 17 17 15 12 12 11 10 10 9	7.87 7.67 6.09 6.10 4.75 4.90 4.68 5.32 5.05 4.71 5.33 5.00 3.95 3.33 Avg/G 0.91 1.00 0.85 0.81 0.83 0.63 0.67 0.52 0.42 0.45 0.47	
2. 3. 4. 5. 6. 8. 10. 11. 12. 13. 14. 1. 2. 3. 5. 6. 8. 9.	Arkansas Tennessee Texas A&M Vanderbilt LSU Florida Ole Miss Alabama Auburn South Carolina Mississippi State Kentucky Missouri Georgia YELLOW CARDS Arkansas Missouri Auburn Vanderbilt Mississippi State Kentucky Georgia Tennessee LSU Ole Miss Alabama Texas A&M	23 21 23 21 24 21 22 19 20 21 18 19 19 18 20 21 18 19 20 21 18 19 20 21 18 19 20 21 18 19 20 21 19 20 21 21 23 23 21 24 21 22 23 21 24 22 23 21 24 22 24 21 22 24 21 22 24 21 22 24 21 22 24 21 22 24 21 22 24 21 22 24 21 22 24 21 22 24 21 22 24 21 22 20 21 24 20 21 24 20 21 24 20 21 24 20 21 24 20 21 24 20 21 24 20 21 24 21 24 20 21 21 20 21 21 20 21 21 20 21 21 20 21 21 20 21 21 20 21 21 20 21 21 20 21 21 20 21 21 20 21 21 20 21 21 20 21 21 20 21 21 20 21 21 20 21 21 21 20 21 21 20 21 21 20 21 21 20 21 21 20 21 21 20 21 21 20 21 21 20 21 21 20 21 21 20 21 21 20 21 21 20 21 21 20 21 21 20 21 21 20 21 21 20 21 21 20 21 21 20 21 21 20 21 21 20 21 21 20 20 21 21 20 20 21 21 20 20 21 21 20 20 21 21 20 20 21 21 20 20 21 21 20 20 21 21 20 20 21 21 20 20 21 21 20 20 21 21 22 21 22 21 22 22 21 22 22 21 22 21 22 22	181 161 140 128 114 103 101 101 99 96 95 75 60 No. 21 19 17 17 15 12 12 11 10 10 9 9 9	7.87 7.67 6.09 6.10 4.75 4.90 4.68 5.32 5.05 4.71 5.33 5.00 3.95 3.33 Avg/G 0.91 1.00 0.85 0.81 0.83 0.63 0.67 0.52 0.42 0.45 0.47 0.39	
2. 3. 4. 5. 6. 8. 10. 11. 12. 13. 14. 1. 2. 3. 5. 6. 8. 9. 11.	Arkansas Tennessee Texas A&M Vanderbilt LSU Florida Ole Miss Alabama Auburn South Carolina Mississispipi State Kentucky Missouri Georgia YELLOW CARDS Arkansas Missouri Auburn Vanderbilt Mississippi State Kentucky Georgia Tennessee LSU Ole Miss Alabama	23 21 23 21 24 21 22 19 20 21 18 19 19 20 21 18 19 20 21 18 19 20 21 18 19 20 21 18 19 20 21 19 20 21 19 20 21 21 22 19 20 21 21 22 19 20 20 21 21 22 19 20 20 21 21 22 19 20 20 21 21 22 19 20 20 21 21 22 19 20 20 21 21 22 21 22 21 22 20 21 21 20 21 21 20 21 21 20 21 21 20 21 21 20 21 21 20 21 21 20 21 21 20 21 21 20 21 21 20 21 21 20 21 21 20 21 21 20 21 21 20 21 21 20 21 21 20 21 21 20 21 21 20 21 21 20 21 21 20 21 21 20 21 21 20 21 21 20 21 21 20 21 21 20 21 21 21 20 21 21 21 20 21 21 20 21 21 20 21 21 20 21 21 20 21 21 20 21 21 20 21 21 20 21 21 20 21 21 20 21 21 20 21 21 20 21 21 20 21 21 20 21 21 20 21 21 21 20 21 21 21 20 21 21 20 21 21 20 21 21 20 21 21 20 21 21 20 21 21 20 21 21 20 21 21 20 21 21 20 21 21 20 20 21 21 21 20 20 21 21 21 20 21 21 21 20 21 21 21 21 21 21 21 21 21 21 21 21 21	181 161 140 128 114 103 101 101 99 96 95 75 60 No. 21 19 17 17 15 12 12 11 10 10 9	7.87 7.67 6.09 6.10 4.75 4.90 4.68 5.32 5.05 4.71 5.33 5.00 3.95 3.33 Avg/G 0.91 1.00 0.85 0.81 0.83 0.63 0.67 0.52 0.42 0.45 0.47	



2018 Southeastern Conference TEAM LEADERS Through games of Nov 18, 2018 (All games)



Team	Con	ference	Pct.	GF	GA	Overall	Pct.	GF	GA	Cur	rent unb	eaten stre	ak
Vanderbilt	8	3-1-1	.850	23	7	16-4-1	.786	46	14	Ten	nessee	6-0-2	
Tennessee	7	7-2-1	.750	17	8	16-2-3	.833	44	13	Ken	tucky 1	-0-0	
Texas A&M	6	5-3-1	.650	19	13	17-5-1	.761	49	20				
Arkansas	6	5-3-1	.650	16	13	14-5-4	.696	43	25				
South Carolina	6	5-3-1	.650	13	5	14-6-1	.690	30	12				
Ole Miss	6	5-3-1	.650	15	11	13-8-1	.614	44	32				
LSU	5	5-4-1	.550	14	15	13-7-4	.625	33	25				
Florida	4	1-4-2	.500	15	8	7-10-4	.429	23	22				
Auburn	4	I-5-1	.450	12	17	12-6-2	.650	42	23				
Missouri	3	8-6-1	.350	8	10	6-11-2	.368	16	25				
Mississippi State	2	2-6-2	.300	9	14	9-7-2	.556	32	17				
Alabama	2	2-6-2	.300	11	18	8-8-3	.500	37	26				
Georgia	1	-6-3	.250	5	14	4-9-5	.361	16	21				
Kentucky	1	-9-0	.100	8	32	5-14-0	.263	19	48				
Team Miscellaneous	GP	GF-GA	Score	Avg.		Margin	PK-Att		Shots	Saves	Save%	Corners	
Alabama	19	37-26	1.95-			+0.58	1-1		304	90	77.6	101	
Arkansas	23	43-25	1.87-			+0.78	3-4		391	91	78.4	181	
Auburn	20	42-23	2.10-			+0.95	5-5		338	75	76.5	101	
Florida	21	23-22	1.10-			+0.05	1-1		238	84	79.2	103	
Georgia	18	16-21	0.89-			-0.28	1-1		218	94	81.7	60	
Kentucky	19	19-48	1.00-			-1.53	2-2		192	79	62.2	95	
LSU	24	33-25	1.38-			+0.33	4-4		355	111	81.6	114	
Mississippi State	18	32-17		-0.94		+0.83	2-3		332	59	77.6	96	
Missouri	19	16-25	0.84-			-0.47	3-3		250	90	78.3	75	
Ole Miss	22	44-32	2.00-			+0.55	2-3		312	86	72.9	103	
South Carolina	21	30-12	1.43-			+0.86	3-4		270	57	82.6	99	
Tennessee	21	44-13	2.10-			+1.48	3-5		395	80	86.0	161	
Texas A&M	23	49-20	2.13-			+1.26	3-4		442	76	79.2	140	
Vanderbilt	21	46-14	2.19-			+1.52	5-5		265	59	80.8	128	
A 1			_										
Attendance		Home	Avera			Away	Average		Neutral	Avera	ge 0	Total	Average
Alabama		11-5578		07		8-5389	674		0-0			19-10967	577
Arkansas		11-9804		91 97		6-3587	598		6-6480			23-19871	864
Auburn		11-5359		87 42		8-8865	1108		1-395		95 cr	20-14619	731
Florida		10-6422		42		8-10318	1290		3-1995		65 60	21-18735	892
Georgia		10-11911	11			6-6615	1102 734		2-119 0-0		60 0	18-18645	1036 941
Kentucky LSU		10-11275		28		9-6609						19-17884	
		10-6950 10-6831		95 92		9-6776	753		5-2808 0-0		62 0	24-16534 18-15837	689
Mississippi State				83 72		8-9006	1126						880 520
Missouri Olo Miss		9-3361 9-7780		73 64		9-6306	701 547		1-395 4-91		95 22	19-10062	530
Ole Miss South Carolina						9-4920					23 67	22-12791	581
		12-27599		00 27		6-6272	1045		3-1700			21-35571	1694
Tennessee		13-12045		27		7-9071	1296		1-974		74 41	21-22090	1052
Texas A&M		13-33310	25			7-7502	1072		3-1324		41 74	23-42136	1832
Vanderbilt		11-5460		96 25	10	9-6047	672		1-974		74	21-12481	594
Totals	15	50-153685	10	25	10	9-97283	893		30-17255	5	75 23	39-268223	928



2018 Southeastern Conference INDIVIDUAL LEADERS Through games of Nov 18, 2018 (All games)



To be ranked, a player must appear in at least 50.0% of their team's games, goalies at least 33.0% of their team's minutes.

	SHOTS	GP	No.	Avg/G	
1	Ally Watt-AM	22	99	4.50	
	Adrienne Richardson-LS	22	81	3.52	
	Taylor Malham-AR	23	75	3.26	
	Bunny Shaw-UT	14	70	5.00	
	Abbie Boswell-UA	14	68	3.58	
э.				3.24	
_	Hopkins, Haley-VU	21	68 67		
	Channing Foster-UM Asdis Halldorsdottir-AM	21		3.19 2.87	
		23	66 65		
	Bri Folds-AU	19	65	3.42	
10.	CeCe Kizer-UM	22	63	2.86	
	POINTS	GP	G A		Avg/G
1.	Hopkins, Haley-VU	21	14 7		1.67
	CeCe Kizer-UM	22	13 9		1.59
	Ally Watt-AM	22		3 33	1.50
4.	Bunny Shaw-UT	14	13 6	5 32	2.29
5.	Bri Folds-AU	19	9 7	7 25	1.32
	Kayla McKeon-AR	23	9 7	7 25	1.09
7.	Danielle Marcano-UT	21	9 4	1 22	1.05
8.	Taylor Malham-AR	23	6 9	9 21	0.91
9.	Treva Aycock-AU	20	76	5 20	1.00
	Tori Cannata-AR	23	9 2	2 20	0.87
	GOALS	GP	No.	Avg/G	
1.	Ally Watt-AM	22	15	0.68	
2.	Hopkins, Haley-VU	21	14	0.67	
3.	Bunny Shaw-UT	14	13	0.93	
	, CeCe Kizer-UM	22	13	0.59	
5.	Bri Folds-AU	19	9	0.47	
	Danielle Marcano-UT	21	9	0.43	
	Tori Cannata-AR	23	9	0.39	
	Kayla McKeon-AR	23	9	0.39	
9	Zakirah McGillivary-MS	18	8	0.44	
	Casey Wertz-UA	19	8	0.42	
	Lauren Chang-SC	21	8	0.38	
	Boyd,Kaylann-VU	21	8	0.38	
	Channing Foster-UM	21	8	0.38	
	ASSISTS	GP	No.	Avg/G	
1.	CeCe Kizer-UM	22	9	0.41	
1.	Taylor Malham-AR	22	9	0.41	
2	Alyssa Malsonson-AU	20	8	0.39	
	Miranda Carrasco-MS		7	0.40	
4.		18			
	S. Sol Magnusdottir-SC	19	7	0.37	
	Bri Folds-AU	19	7	0.37	
	Azari,Leila-VU	20	7	0.35	
	Hopkins,Haley-VU	21	7	0.33	
	Stefani Doyle-AR	23	7	0.30	
	Kendall Ritchie-AM	23	7	0.30	
	Kayla McKeon-AR	23	7	0.30	
	GAME-WINNING GOALS	GP	No.	Avg/G	
1.	,	14	7	0.50	
2.	Bri Folds-AU	19	6	0.32	
	Ally Watt-AM	22	6	0.27	
	Kayla McKeon-AR	23	6	0.26	
5.	Zakirah McGillivary-MS	18	5	0.28	
	Hopkins, Haley-VU	21	5	0.24	
	Danielle Marcano-UT	21	5	0.24	

	SHOTS PER GAME	GP	No	.	Avg/G		
1.	Bunny Shaw-UT	14	7	0	5.00		
2.	Ally Watt-AM	22	9	99 4.50			
3.	Abbie Boswell-UA	19	6	8	3.58		
4.	Adrienne Richardson-LS	23	8	1	3.52		
5.	Bri Folds-AU	19	6	5	3.42		
6.	Reagan Glisson-UG	18	5	9	3.28		
7.	Taylor Malham-AR	23	7	5	3.26		
8.	Hopkins, Haley-VU	21	6	8	3.24		
9.	Channing Foster-UM	21	6	7	3.19		
10.	MaKayla Waldner-MS	18	5	6	3.11		
	POINTS PER GAME	GP	G	Α	Pts	Avg/G	
1.	Bunny Shaw-UT	14	13	6	32	2.29	
2.	Hopkins, Haley-VU	21	14	7	35	1.67	
3.	CeCe Kizer-UM	22	13	9	35	1.59	
4.	Ally Watt-AM	22	15	3	33	1.50	
5.	Bri Folds-AU	19	9	7	25	1.32	
6.	Kayla McKeon-AR	23	9	7	25	1.09	
7.	Danielle Marcano-UT	21	9	4	22	1.05	
8.	Treva Aycock-AU	20	7	6	20	1.00	
9.	Reagan Glisson-UG	18	7	3	17	0.94	
	Zakirah McGillivary-MS	18	8	1	17	0.94	
	GOALS PER GAME	GP	No		Avg/G		
1.	Bunny Shaw-UT	14	1	3	0.93		
2.	Ally Watt-AM	22	1	5	0.68		
3.	Hopkins, Haley-VU	21	1	4	0.67		
4.	CeCe Kizer-UM	22	13 0.59				
5.	Bri Folds-AU	19	9 0.47				
6.	Zakirah McGillivary-MS	18	8 0.44				
7.	Danielle Marcano-UT	21	9 0.43				
8.	Casey Wertz-UA	19	:	8	0.42		
9.	Kayla McKeon-AR	23	1	9	0.39		
	Tori Cannata-AR	23	9	9	0.39		

	ASSISTS PER GAME	GP	No.	Avg/G
1.	Bunny Shaw-UT	14	6	0.43
2.	CeCe Kizer-UM	22	9	0.41
3.	Alyssa Malsonson-AU	20	8	0.40
	Mayra Pelayo-UF	15	6	0.40
5.	Taylor Malham-AR	23	9	0.39
6.	Miranda Carrasco-MS	18	7	0.39
7.	Bri Folds-AU	19	7	0.37
	S. Sol Magnusdottir-SC	19	7	0.37
9.	Azari, Leila-VU	20	7	0.35
10.	Hopkins, Haley-VU	21	7	0.33



2018 Southeastern Conference INDIVIDUAL LEADERS Through games of Nov 18, 2018 (All games)



	GOALS AGAINST AVG	GP	GA	Minutes	GAavg
1.	Demarchi, Lauren-VU	21	9	1441:11	0.56
2.	Mikayla Krzeczowski-SC	21	12	1828:58	0.59
3.	Shae Yanez-UT	21	13	1954:26	0.60
4.	Cosette Morche-AM	23	20	2120:00	0.85
5.	Rhylee DeCrane-MS	18	16	1675:06	0.86
6.	Taylor Beitz-AR	16	13	1331:31	0.88
7.	Kaylan Marckese-UF	20	20	1892:45	0.95
8.	Caroline Brockmeier-LS	24	25	2303:08	0.98
9.	Emory Wegener-UG	17	19	1608:43	1.06
10.	Sarah Le Beau-AU	20	23	1764:31	1.17
	SAVES	GP	No.	Avg/G	
1.	Caroline Brockmeier-LS	24	109	4.54	
2.	Emory Wegener-UG	17	88	5.18	
3.	Kelsey Dossey-MO	18	80	4.44	
4.	Alex Plavin-UA	18	78	4.33	
5.	Shae Yanez-UT	21	77	3.67	
6.	Kaylan Marckese-UF	20	76	3.80	
7.	Sarah Le Beau-AU	20	72	3.60	
	Cosette Morche-AM	23	72	3.13	
9.	Taylor Beitz-AR	16	56	3.50	
10.	Rhylee DeCrane-MS	18	55	3.06	
	SHUTOUTS	GP	No.	Avg/G	
1.	Cosette Morche-AM	23	12	0.52	
2.	Shae Yanez-UT	21	10	0.48	
	Caroline Brockmeier-LS	24	10	0.42	
4.	Mikayla Krzeczowski-SC	21	9	0.43	
5.	Rhylee DeCrane-MS	18	8	0.44	
6.	Kaylan Marckese-UF	20	7	0.35	
	Sarah Le Beau-AU	20	7	0.35	
8.	Alex Plavin-UA	18	6	0.33	
	Taylor Beitz-AR	16	6	0.38	
10.	Demarchi,Lauren-VU	21	5	0.24	
	Emory Wegener-UG	17	5	0.29	

Team Identification	Team ID
Alabama	UA
Arkansas	AR
Auburn	AU
Florida	UF
Georgia	UG
Kentucky	UK
LSU	LS
Mississippi State	MS
Missouri	MO
Ole Miss	UM
South Carolina	SC
Tennessee	UT
Texas A&M	AM
Vanderbilt	VU

	SAVE PERCENTAGE	GP	Saves	GA	Pct.
1.	Shae Yanez-UT	21	77	13	.856
2.	Demarchi,Lauren-VU	21	50	9	.847
3.	Emory Wegener-UG	17	88	19	.822
4.	Mikayla Krzeczowski-SC	21	53	12	.815
5.	Caroline Brockmeier-LS	24	109	25	.813
6.	Taylor Beitz-AR	16	56	13	.812
7.	Kaylan Marckese-UF	20	76	20	.792
8.	Cosette Morche-AM	23	72	20	.783
9.	Kelsey Dossey-MO	18	80	23	.777
10.	Rhylee DeCrane-MS	18	55	16	.775
	SAVES PER GAME	GP	No.	Avg/G	
1.	Emory Wegener-UG	17	88	5.18	
2.	Caroline Brockmeier-LS	24	109	4.54	
3.	Kelsey Dossey-MO	18	80	4.44	
4.	Alex Plavin-UA	18	78	4.33	
5.	Peyton Woodward-UK	7	29	4.14	
6.	Morgan McAslan-UM	8	32	4.00	
7.	Kaylan Marckese-UF	20	76	3.80	
8.	Hannah Leonard-UK	13	48	3.69	
9.	Shae Yanez-UT	21	77	3.67	
10.	Sarah Le Beau-AU	20	72	3.60	
	SHUTOUTS PER GAME	GP	No.	Avg/G	
1.		23	12	0.52	
2.		21	10	0.48	
3.	Rhylee DeCrane-MS	18	8	0.44	
4.	Mikayla Krzeczowski-SC	21	9	0.43	
5.	Caroline Brockmeier-LS	24	10	0.42	
6.	Morgan McAslan-UM	8	3	0.38	
	Taylor Beitz-AR	16	6	0.38	
8.	Sarah Le Beau-AU	20	7	0.35	
	Kaylan Marckese-UF	20	7	0.35	
10.	Alex Plavin-UA	18	6	0.33	



2018 Southeastern Conference Conference Individual Highs Through games of Nov 18, 2018 (All games)



INDIVIDUAL PLAYER GAME HIGHS

POINTS	7	Reagan Glisson (Georgia) vs Charlotte (Aug 26, 2018)
	6	CeCe Kizer (Ole Miss) vs WKU (Aug 19, 2018)
	6	Kat Rogers (Alabama) vs Kennesaw State (Aug 25, 2018)
	6	Gigi Schorr (Alabama) vs Troy (Sep 09, 2018)
	6	Abbie Boswell (Alabama) vs Troy (Sep 09, 2018)
	6	Lais Araujo (Florida) at Kentucky (Sep 20, 2018)
	6	Bunny Shaw (Tennessee) at Kentucky (Sep 28, 2018)
	6	Alex Thomas (LSU) vs Missouri (Oct 26, 2018)
GOALS	3	CeCe Kizer (Ole Miss) vs WKU (Aug 19, 2018)
	3	Reagan Glisson (Georgia) vs Charlotte (Aug 26, 2018)
	3	Gigi Schorr (Alabama) vs Troy (Sep 09, 2018)
	3	Lais Araujo (Florida) at Kentucky (Sep 20, 2018)
	3	Bunny Shaw (Tennessee) at Kentucky (Sep 28, 2018)
	3	Alex Thomas (LSU) vs Missouri (Oct 26, 2018)
ASSISTS	3	Gabby Little (Ole Miss) vs Louisiana (Aug 17, 2018)
	3	Hailey Zerbel (Mississippi State) vs Alabama (Oct 07, 2018)
	3	Kayla McKeon (Arkansas) vs Ole Miss (Oct 30, 2018)
SHOTS	12	Ally Watt (Texas A&M) vs William & Mary (Sep 09, 2018)
	9	Adrienne Richardson (LSU) vs Texas State (Aug 26, 2018)
	9	Channing Foster (Ole Miss) vs Murray State (Aug 26, 2018)
	9	Bri Folds (Auburn) vs Cincinnati (Sep 09, 2018)
	9	Adrienne Richardson (LSU) vs Alabama (Sep 27, 2018)
	9	Bunny Shaw (Tennessee) vs Louisville (Nov 09, 2018)
	9	Ally Watt (Texas A&M) vs North Texas (Nov 09, 2018)
SAVES	11	Caroline Brockmeier (LSU) vs Auburn (Sep 19, 2018)
	11	Caroline Brockmeier (LSU) vs Alabama (Sep 27, 2018)
	11	Taylor Beitz (Arkansas) at Mississippi State (Oct 18, 2018)



2018 Southeastern Conference Conference Team Highs Through games of Nov 18, 2018 (All games)



TEAM HIGHS (highest totals made by)

GOALS	7	Auburn vs Alabama State (Sep 16, 2018)
	6	Ole Miss vs Louisiana (Aug 17, 2018)
	6	Auburn vs UAB (Aug 24, 2018)
	6	Alabama vs Kennesaw State (Aug 25, 2018)
	6	Florida at Kentucky (Sep 20, 2018)
ASSISTS	9	Mississippi State vs Alabama (Oct 07, 2018)
	8	Auburn vs UAB (Aug 24, 2018)
	8	Auburn vs Louisiana (Aug 26, 2018)
SHOTS	48	Auburn vs Alabama State (Sep 16, 2018)
	31	Arkansas vs Providence (Sep 16, 2018)
POINTS	20	Auburn vs UAB (Aug 24, 2018)
	19	Auburn vs Alabama State (Sep 16, 2018)
	19	Florida at Kentucky (Sep 20, 2018)
	19	Mississippi State vs Alabama (Oct 07, 2018)
SAVES	12	Missouri at USC (Sep 07, 2018)
	11	Arkansas vs West Virginia (Aug 19, 2018)
	11	LSU vs Auburn (Sep 19, 2018)
	11	LSU vs Alabama (Sep 27, 2018)
	11	Arkansas at Mississippi State (Oct 18, 2018)